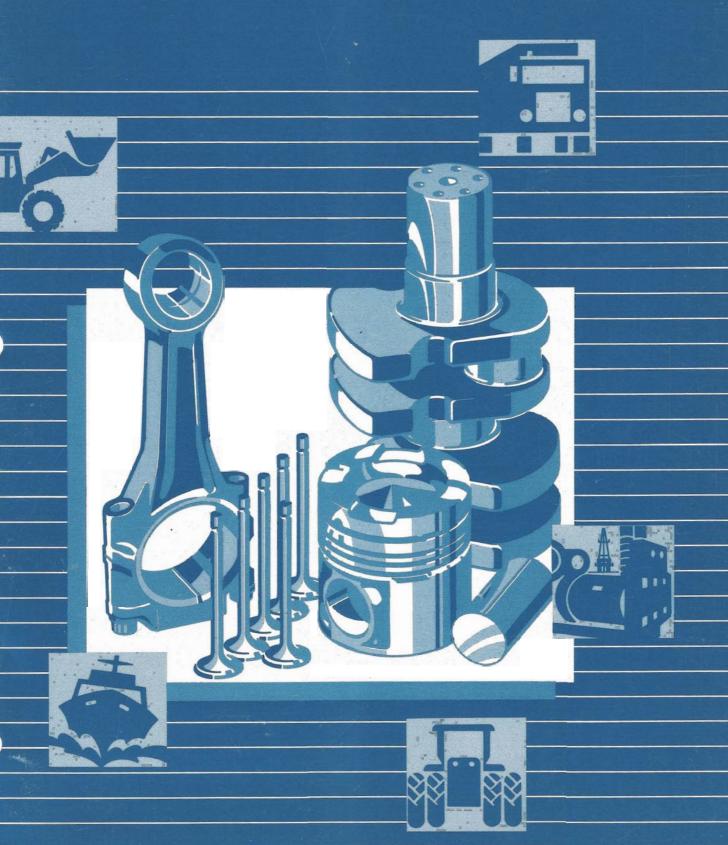


Parts Catalog

LTA10-G1/G2/G3

Generator Drive






Parts Catalog

LTA10-G1/G2/G3

Generator Drive





Cummins Engine Co., Inc.

New Parts Warranty Heavy Duty

COVERAGE

PRODUCTS WARRANTED

These warranties apply to New Parts marketed by Cummins for its engines (except those for A, B, and C series engines). They apply anywhere in the world where service is available through a Cummins distributor or full service dealer.*

BASE WARRANTY

The Base Warranty covers any failures of parts on or after March 31, 1986, which result, under normal use and service, from detects in workmanship or material (Warrantabla Failures). The coverage on cylindar kits designated by Cummins as "Premium Plus" extends two years, 200,000 miles (321,870 kilometers) or 7,200 hours of operation, whichever occurs first, from the date of first installation. The coverage on other parts extends one year, 100,000 miles (160,935 kilometers) or 3,600 hours of operation, whichever occurs first, from the date of first installation.

EXTENDED MAJOR COMPONENTS WARRANTY

The Extended Major Components Warranty covers Warrantable Failures on or after March 31, 1986, of engine cylinder blocks, crankshafts, flangeless NT camshafts** and connecting rods (Covered Parts). Bushing and bearing failures are not included. This coverage begins with the expiration of the Base Warranty and ends three years, 300,000 miles (482,805 kilometers) or 10,800 hours of operation, whichever occurs first, from the date of first installation.

Both the Base Warranty and Extended Major Components Warranty apply to all Owners in the chain of distribution, and coverage continues to all subsequent Owners until the and of the respective periods of coverage.

CUMMINS RESPONSIBILITIES

DURING THE BASE WARRANTY

Cummins will pay for all parts and labor needed to repair the damage to the engine resulting from the Warrantable Failure. All labor costs will be paid in accordance with Cummins published Standard Repair Operation guidelines.

Cummins will pay for the lubricating oil, antifreeze, filter elements, and other maintenance items that are not reusable due to the Warrantable Failure

Cummins will pay reasonable labor costs for engine removal and reinstallation when necessary to make the warranty repair.

When the parts are installed in a non-automotive engine, Cummins will pay reasonable travel expenses for mechanics to and from the engine site, or the repair dock in the case of a marine engine, including meals, mileage and lodging when it is necessary for mechanics to make on-site warranty repairs.

DURING THE EXTENDED MAJOR COMPONENTS WARRANTY

Cummins will pay for the Covered Part and for any Covered Part damaged by a Warrantable Failure of another Covered Part.

OWNER RESPONSIBILITIES

DURING THE BASE WARRANTY

Before expiration of the warranty, Owner must give notice to a Cummins distributor or full service dealer* of a failure considered to be warrantable and have the repair performed by such facility.

If the part was installed in an automotive engine, the Owner must deliver the engine to the repair location. If installed in a marine engine, Owner is responsible for the cost of towing the boat to a repair dock and for any associated docking and harbor charges.

Owner is responsible for the cost of lubricating oil, antifreeze, filter elements and other maintenance items replaced during warranty repairs except where such items are not reusable due to a Warrantable Failure.

DURING THE EXTENDED MAJOR COMPONENTS WARRANTY

Before expiration of the warranty, Owner must give notice to a Cummins distributor or full service dealer* of a failure considered to be warrantable and deliver the defective and damaged Covered Parts to such facility.

Owner is responsible for the cost of all parts needed for the repair except for the defective Covered Part and for any Covered Part damaged by a Warrantable Failure of another Covered Part.

Owner is responsible for the cost of all labor needed to repair the engine, including the labor to remove and reinstall the engine. When Cummins elects to repair a part instead of replacing it, Owner is not responsible for the labor needed to repair the part.

Owner is responsible for the cost of lubricating oil, antifreeze, filter elements and other maintenance items replaced during the repair.

DURING BOTH WARRANTIES

At the time when the parts are installed, Owner is responsible for the preparation of a written record containing the following: (1) the date of installation of the parts; (2) the engine serial number; (3) the engine miles, hours or kilometers of operation; (4) the parts installed, and (5) the location of the parts in the engine. The purpose of this record is to protect Owner's interests and support any claim for a Warrantable Failure.

Owner is responsible for the operation and maintenance of the engine as specified in Cummins Operation and Maintenance Manuals.

Owner is responsible for communication expenses, meals, lodging and similar costs incurred by Owner as a result of a Warrantable Failure. Owner is responsible for non-engine repairs and for "down time" expenses, cargo damage and all business costs and losses resulting from a Warrantable Failure. CUMMINS IS NOT RESPONSIBLE FOR INCIDENTAL OR CONSEQUENTIAL DAMAGES.

LIMITATIONS

Cummins is not responsible for failures resulting from Owner or Operator abuse or neglect, such as: operation without adequate coolant, fuel or lubricants; overfueling, overspeeding; lack of maintenance of lubricating, cooling or air intake systems; improper storage, starting, warm-up, run-in or shutdown practices. Cummins is also not responsible for failures caused by incorrect fuel, or by water, dirt or other contaminants in the fuel.

Cummins does not warrant parts supplied by Cummins which bear the name of another company. These parts are warranted by their manufacturers and not by Cummins. This category of parts includes, but is not limited to: hydraulic pumps, alternators, starters, fans, air conditioning compressors, clutches, steering pumps, transmissions, torque converters, marine gears, air cleaners, filters and non-Cummins air compressors, power steering pumps, and engine compression brakes.

Parts provided may be new Cummins. Cummins approved rebuilt parts, or repaired parts. Cummins is not responsible for failures resulting from the use of parts not approved by Cummins.

Before a claim for excessive oil consumption will be considered, Owner must submit adequate documentation to show that consumption exceeds Cummins published standards

This warranty does not apply to parts furnished by Cummins at no charge to the Owner.

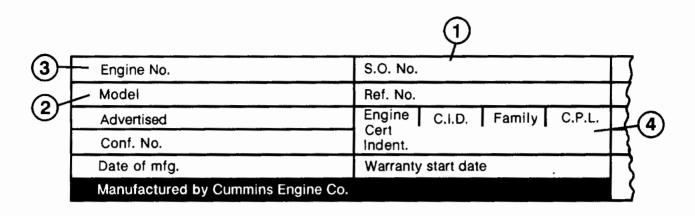


Page ii

Product Identification Information

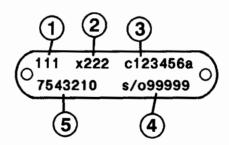
Data plates should be referred for parts identification.

1. ENGINE DATA PLATE



- 1. Shop order number
- 2. Model designation
- 3. Engine serial number
- 4. Control parts list

2. FUEL PUMP DATA PLATE



- 1. Control parts list number
- 2. Calibration code
- 3. Serial number
- 4. Top level number
- 5. Fuel pump assembly number

This catalog was compiled by Carolyn Cox in Parts Communications.

Page iii

Customer Service Information

This standard Parts Catalog contains parts information for the following Cummins Engine Model(s):

LTA10-G1 D343123GX02 CPL 1429 LTA10-G2 D343123GX02 CPL 1443 LTA10-G3 D343123GX02 CPL 1444

Certain basic engine components have been matched to give optimum performance to your engine. The part numbers listed in this catalog for these components are for a standard engine configuration. When ordering any of the Control Parts List (CPL) components listed below, please order by part description and engine serial number. Reference to the CPL number stamped on the engine data (name) plate will also help identify the proper service parts for your engine.

Control Parts List (CPL) Components

CamshaftPage 68Piston, EnginePage 67Cylinder HeadPage 71TurbochargerPage 75, 77, 79InjectorPage 73Exhaust ManifoldPage 86

USER INFORMATION

- . Parts numbers appearing in () are for identification purposes only and should not be used when ordering service replacement parts.
- . The reference numbers appearing on the art pages is for publication use only.
- . Assembly content is shown by part number indentation.
- . Options are engineered production part groupings, specifically used for compiling engine orders.
- . Option numbers are for reference only and are not sold for service.
- . Use assembly and not option content to determine service parts replacement.

ALWAYS SPECIFY ENGINE MODEL AND SERIAL NUMBER WHEN ORDERING PARTS FROM THIS CATALOG

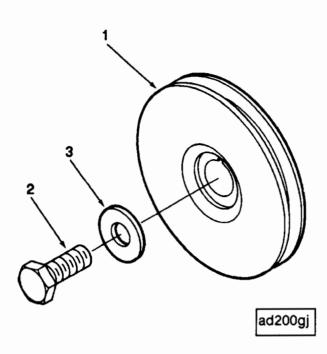
Engine Model	Engine	e Serial No	
MFG Make	Model	Chassis No	
Fuel Pump Assembly No		_ Injector No	1
Belt, Fan	Belt, Water Pump	Belt, Gen.	
Element, Fuel Filter	Full 1	Flow Lub. Filter	
Air Cleaner	By-Pass	Lub. Filter	
Special Equipment			

Page iv

Table of Contents

	Page No
Accessory Drive Cover Plate	85 26 27
Breather Plumbing	
Cam Follower Camshaft Camshaft Keys Connecting Rod Corrosion Resistor Crankshaft Cummins EFC Governor Cylinder Block Cylinder Head Cylinder Liner Kit	68 69 65 95 13 37 11 71
Dataplate Dipstick and Oil Filler	
EFC Governor Actuator Engine Fan Engine Piston Kit Exhaust Manifold Exhaust Outlet Connection	46 34 67 86 100
Fan Drive Fan Pilot Spacer Flywheel And Ring Gear Flywheel Housing Front Engine Support Front Gear Cover Fuel Filter Fuel Pump Fuel Pump Damper Fuel Pump Drive Fuel Pump Front Cover Fuel Pump Gear Fuel Pump Housing Fuel Tubing Fuel Valve	28 . 9 . 32 . 38 . 45 . 24 . 43 . 44 . 41 . 49 . 51
Gasket Sets	102 19
Idler Gears	17 73
Lifting Bracket Lubricating Oil Cooler Lubricating Oil Filter Lubricating Oil Pump	53 55 56 59
Magnetic Pickup	29 81

	Pag N	ge lo.
Oil PanOil Pan Plumbing		
Repair Kits		
Starting MotorStarting Motor Mounting		
Thermostat	 77,	89 79
Valve Cover		
Water Header Cover		
Option Number Index		



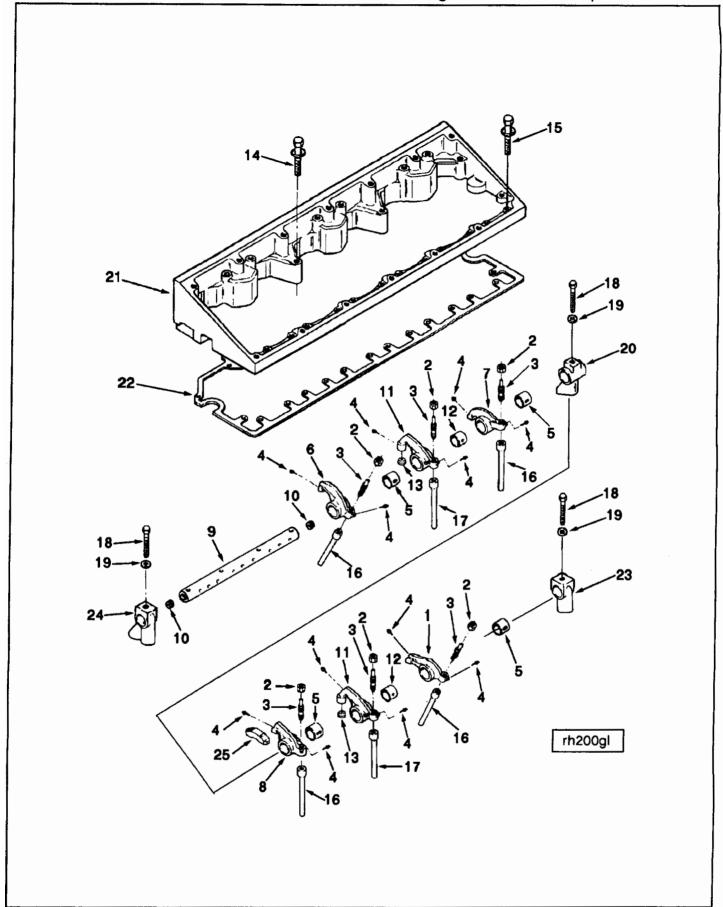
Ref No.	Part Number	Part Name	Req	Remarks
		ACCESSORY DRIVE PULLEY OPTION AD2023		Accessory drive pulley located on front of left side of engine facing flywheel (fuel pump side) to turn freon compressor. Single groove 1/2 inch v belt pulley is 7.48 inch (190 mm) diameter and turns at engine speed in same direction as crankshaft. Use on fuel pump side only.
1 2 3	3046203 3818229 3818463	Pulley, Accessory Drive Screw, Hexagon Head Cap Washer, Plain		M20 x 2.50 x 50

Page 2

Group No. 01.01

Dataplate

Gro	וט.וט .סא קג	Datapiate		AI 2700
Ref No.	Part Number	Part Name	Req	Remarks
	3029432	DATAPLATE OPTION AP2702 Dataplate OPTION AP2703	1	Dataplate for LTA-10G G-drive engine operating at 1800 or 1500 RPM. Dataplate for LTA-10G G-drive engine operating at 1200 RPM
	3055644	Dataplate	1	

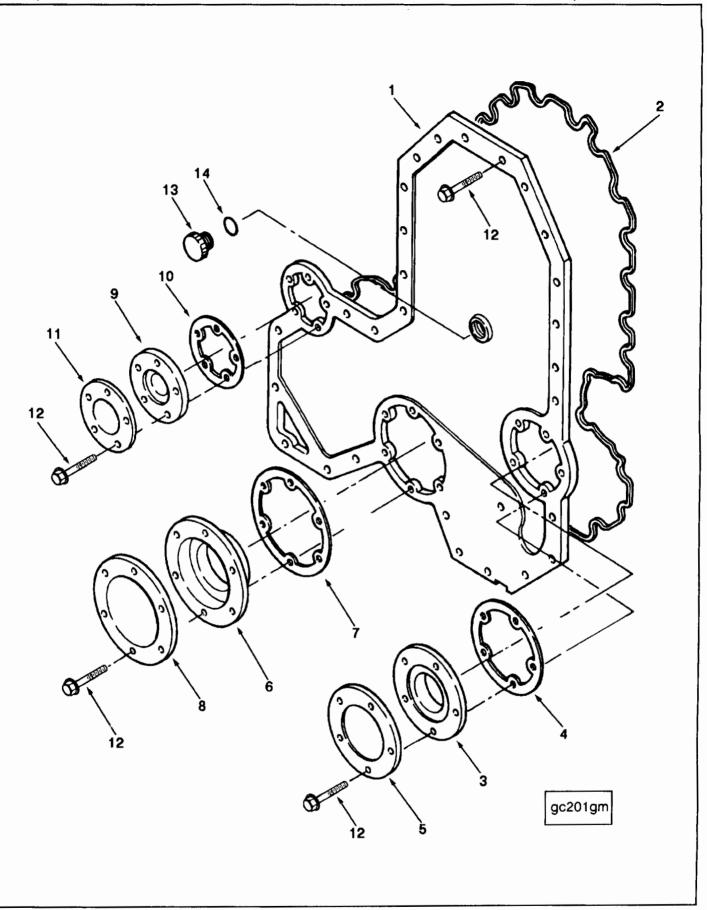


Page 4

Remarks Req Remarks Req Remarks Red Remarks		10. 03.01	Hocker Zever a riou	$\overline{}$	
ROCKER LEVER & HOUSING	Ref	Part Number	Part Name	Req	Remarks
Standard rocker lever arrangement. Standard rocker lever arrangement.	140.			\vdash	
Standard rocker lever arrangement. Standard rocker lever arrangement.	1		ROCKER LEVER & HOUSING	1 1	
3884189					Standard rooker lover arrangement
1	1		OPTION BP2716	1	Standard rocker lever arrangement.
1 (3884187)	İ	3884189	Lever, Rkr Exh Transfer	3	Exhaust, Cylinders 2,4,6.
S-212	1			1	
188306				1	
208084 Rivet 2		168306			1/2 - 20 x 2 3/64 inch.
Section					
Columbridge	5		Bushing		Full yeart Ordinators 1.2.5
Section					Exhaust, Cylinders 1,3,5.
1				1 ' 1	
208084					1/2 - 20 v 2 3/64 inch
Solition					1/2 - 20 X 2 3/04 IIICII.
3884186					
7 (3884184) Lever, Rocker	5				Intake, Cylinders 1.3.5.
2 S-212	ا ا				
3					
2 208084 Rivet 2 2 3 3 3 3 3 3 3 3					1/2 - 20 x 2 3/64 inch.
Sample					
3884183				1	
8 (3884181) Lever, Rocker 1 2 S-212 Nut, Regular Hexagon 1 3 168306 Screw, Slotted Set 1 4 208084 Rivet 2 5 3019733 Bushing 1 3803166 Shaft, Rocker Lever 2 9 (3820750) Shaft, Rocker Lever 1 10 3019630 Plug, Drive 2 3883171 Lever, Injector 6 11 (3883089) Lever, Rocker 1 2 S-212 Nut, Regular Hexagon 1 3 168306 Screw, Slotted Set 1 4 208084 Rivet 2 12 3067871 Bushing 1 13 3033292 Socket, Tappet 1 14 3892105 Screw, Captive Washer Cap 10 15 3821846 Screw, Captive Washer Cap 14 16 3820151 Rod, Push 6 18 3002092 Screw, Hexagon Head Cap 8 19	ا ۱			3	Intake, Cylinders 2,4,6.
2 S-212 Nut, Regular Hexagon 1 1/2 - 20 x 2 3/64 inch.	8		Lever, Rocker	1	
3					
5 3019733 Bushing 1 3803166 Shaft, Rocker Lever 2 9 (3820750) Shaft, Rocker Lever 1 10 3019630 Plug, Drive 2 3883171 Lever, Injector 6 (3883089) Lever, Rocker 1 11 (3883089) Lever, Rocker 1 2 S-212 Nut, Regular Hexagon 1 3 168306 Screw, Slotted Set 1 1/2 - 20 x 2 3/64 inch. 4 208084 Rivet 2 12 3067871 Bushing 1 13 3033292 Socket, Tappet 1 14 3892105 Screw, Captive Washer Cap 10 15 3821846 Screw, Captive Washer Cap 14 16 3820151 Rod, Push 12 18 3020092 Screw, Hexagon Head Cap 8 19 3035177 Washer, Plain 8 20 3892789 Support, Rocker Lever 4 21 3892667 Gasket, Rkr Lever Housing <		168306			1/2 - 20 x 2 3/64 inch.
3803166 Shaft, Rocker Lever 2 3803166 Shaft, Rocker Lever 1 3019630 Plug, Drive 2 2 3883171 Lever, Injector 6 Injector, Cyl. 1,2,3,4,5,6.	4				
9 (3820750) Shaft, Rocker Lever 10 3019630 Plug, Drive 2 3883171 Lever, Injector 11 (3883089) Lever, Rocker 12 S-212 Nut, Regular Hexagon 3 168306 Screw, Slotted Set 4 208084 Rivet 12 3067871 Bushing 13 3033292 Socket, Tappet 14 3892105 Screw, Captive Washer Cap 15 3821846 Screw, Captive Washer Cap 16 3820151 Rod, Push 17 3820152 Rod, Push 18 3020092 Screw, Hexagon Head Cap 19 3035177 Washer, Plain 20 3892789 Support, Rocker Lever 21 3892667 Gasket, Rkr Lever Housing 22 3892787 Support, Rocker Lever 23 3892787 Support, Rocker Lever 24 3892788 Support, Rocker Lever 25 Injector, Cyl. 1,2,3,4,5,6. 10 Injector, Cyl. 1,2,3,4,5,6. 11 Injector, Cyl. 1,2,3,4,5,6. 10 Injector, Cyl. 1,2,3,4,5,6. 11 Injector, Cyl. 1,2,3,4,5,6. 11 Injector, Cyl. 1,2,3,4,5,6. 12 Injector, Cyl. 1,2,3,4,5,6. 11 Injector, Cyl. 1,2,3,4,5,6. 12 Injector, Cyl. 1,2,3,4,5,6. 11 Injector, Cyl. 1,2,3,4,5,6. 11 Injector, Cyl. 1,2,3,4,5,6. 12 Injector, Cyl. 1,2,3,4,5,6. 11 Injector, Cyl. 1,2,3,4,5,6. 11 Injector, Cyl. 1,2,3,4,5,6. 12 Injector, Cyl. 1,2,3,4,5,6. 14 Injector, Cyl. 1,2,3,4,5,6. 16 Injector, Cyl. 1,2,3,4,5,6. 17 Injector, Cyl. 1,2,3,4,5,6. 18 Injector, Cyl. 1,2,3,4,5,6. 18 Injector, Cyl. 1,2,3,4,5,6. 18 Injector, Cyl. 1,2,3,4,5,6. 19 Injector, Cyl. 1,2,3,4,5,6. 10 Injector, Cyl. 1,2,2,4,5,6. 10	5				
10 3019630 Plug, Drive 2					
1	- 1				
11 (3883089) Lever, Rocker 1 2 S-212 Nut, Regular Hexagon 1 3 168306 Screw, Slotted Set 1 4 208084 Rivet 2 12 3067871 Bushing 1 13 3033292 Socket, Tappet 1 14 3892105 Screw, Captive Washer Cap 10 15 3821846 Screw, Captive Washer Cap 14 16 3820151 Rod, Push 12 17 3820152 Rod, Push 6 18 3020092 Screw, Hexagon Head Cap 8 19 3035177 Washer, Plain 8 20 3892789 Support, Rocker Lever 4 21 3062607 Housing, Rocker Lever 1 22 3892667 Gasket, Rkr Lever Housing 1 23 3892787 Support, Rocker Lever 2 24 3892788 Support, Rocker Lever 2	10				Injector Cyl 123456
2 S-212 Nut, Regular Hexagon 1 1/2 - 20 x 2 3/64 inch. 3 168306 Screw, Slotted Set 1 1/2 - 20 x 2 3/64 inch. 4 208084 Rivet 2 2 2 2 3067871 Bushing 1 1 1 2 2 3067871 3033292 Socket, Tappet 1 1 1 3892105 Screw, Captive Washer Cap 10 M10 x 1.50 x 100 M10 x 1.50 x 35 15 3821846 Screw, Captive Washer Cap 14 M10 x 1.50 x 35 16 3820151 Rod, Push 12 17 3820152 Rod, Push 6 18 3020092 Screw, Hexagon Head Cap 8 M14 x 2.00 x 135 17 3892789 Support, Rocker Lever 4 4 4 4 4 4 4 4 4					i injector, Cyr. 1,2,0,4,0,0.
168306				1	
208084					1/2 - 20 x 2 3/64 inch.
12 3067871 Bushing 1 13 3033292 Socket, Tappet 1 14 3892105 Screw, Captive Washer Cap 10 15 3821846 Screw, Captive Washer Cap 14 16 3820151 Rod, Push 12 17 3820152 Rod, Push 6 18 3020092 Screw, Hexagon Head Cap 8 19 3035177 Washer, Plain 8 20 3892789 Support, Rocker Lever 4 21 3062607 Housing, Rocker Lever 1 22 3892667 Gasket, Rkr Lever Housing 1 23 3892787 Support, Rocker Lever 2 24 3892788 Support, Rocker Lever 2					
13 3033292 Socket, Tappet 1 14 3892105 Screw, Captive Washer Cap 10 15 3821846 Screw, Captive Washer Cap 14 16 3820151 Rod, Push 12 17 3820152 Rod, Push 6 18 3020092 Screw, Hexagon Head Cap 8 19 3035177 Washer, Plain 8 20 3892789 Support, Rocker Lever 4 21 3062607 Housing, Rocker Lever 1 22 3892667 Gasket, Rkr Lever Housing 1 23 3892787 Support, Rocker Lever 2 24 3892788 Support, Rocker Lever 2					
14 3892105 Screw, Captive Washer Cap 10 M10 x 1.50 x 100 15 3821846 Screw, Captive Washer Cap 14 16 3820151 Rod, Push 12 17 3820152 Rod, Push 6 18 3020092 Screw, Hexagon Head Cap 8 19 3035177 Washer, Plain 8 20 3892789 Support, Rocker Lever 4 21 3062607 Housing, Rocker Lever 1 22 3892667 Gasket, Rkr Lever Housing 1 23 3892787 Support, Rocker Lever 2 24 3892788 Support, Rocker Lever 2				1	
15 3821846 Screw, Captive Washer Cap 14 M10 x 1.50 x 35 16 3820151 Rod, Push 12 17 3820152 Rod, Push 6 18 3020092 Screw, Hexagon Head Cap 8 19 3035177 Washer, Plain 8 20 3892789 Support, Rocker Lever 4 21 3062607 Housing, Rocker Lever 1 22 3892667 Gasket, Rkr Lever Housing 1 23 3892787 Support, Rocker Lever 2 24 3892788 Support, Rocker Lever 2			Screw, Captive Washer Cap	10	M10 x 1.50 x 100
16 3820151 Rod, Push 12 17 3820152 Rod, Push 6 18 3020092 Screw, Hexagon Head Cap 8 19 3035177 Washer, Plain 8 20 3892789 Support, Rocker Lever 4 21 3062607 Housing, Rocker Lever 1 22 3892667 Gasket, Rkr Lever Housing 1 23 3892787 Support, Rocker Lever 2 24 3892788 Support, Rocker Lever 2			Screw, Captive Washer Cap		M10 x 1.50 x 35
17 3820152 Rod, Push 6 18 3020092 Screw, Hexagon Head Cap 8 19 3035177 Washer, Plain 8 20 3892789 Support, Rocker Lever 4 21 3062607 Housing, Rocker Lever 1 22 3892667 Gasket, Rkr Lever Housing 1 23 3892787 Support, Rocker Lever 2 24 3892788 Support, Rocker Lever 2		3820151	Rod, Push		
19 3035177 Washer, Plain 8 20 3892789 Support, Rocker Lever 4 21 3062607 Housing, Rocker Lever 1 22 3892667 Gasket, Rkr Lever Housing 1 23 3892787 Support, Rocker Lever 2 24 3892788 Support, Rocker Lever 2		3820152			
20 3892789 Support, Rocker Lever 4 21 3062607 Housing, Rocker Lever 1 22 3892667 Gasket, Rkr Lever Housing 1 23 3892787 Support, Rocker Lever 2 24 3892788 Support, Rocker Lever 2	18				M14 x 2.00 x 135
21 3062607 Housing, Rocker Lever 1 22 3892667 Gasket, Rkr Lever Housing 1 23 3892787 Support, Rocker Lever 2 24 3892788 Support, Rocker Lever 2	19				
22 3892667 Gasket, Rkr Lever Housing 1 23 3892787 Support, Rocker Lever 2 24 3892788 Support, Rocker Lever 2		-			
23 3892787 Support, Rocker Lever 2 2 2 2 2 2 2 2 2				1	
24 3892788 Support, Rocker Lever 2					
1 241 3332.33				2	
25 3070175 Clossificati, Valve					
	25	30/01/5	Ciossileau, vaive	'-	
1 1					

Page 6

Ref	Part Number	Part Name	Req	
	3821162 (3821160) 3028105 3038178 3821163 (3821161) 3028106 3033292 3038179 3801145 (3028205) 3019630 3031918 3031919 3031920 3009330 3044360	Part Name CAM FOLLOWER OPTION BP2717 Lever, Cam Follower Lever, Cam Follower Pin, Cam Follower Roller Socket, Tappet Roller, Cam Follower Lever, Cam Follower Lever, Cam Follower Pin, Cam Follower Pin, Cam Follower Roller, Cam Follower Pin, Cam Follower Pin, Cam Follower Socket, Tappet Roller, Cam Follower Shaft, Cam Follower Shaft, Cam Follower Shaft, Cam Follower Shaft, Cam Follower Support, Cam Fol Shaft Support, Cam Fol Shaft Support, Cam Fol Shaft Support, Cam Fol Shaft Washer, Plain Nut, Regular Hexagon	12 1 1 1 1 6 1 1 1 2 1 2 1 7 7	Remarks Standard cam follower arrangement. Valve Injector M10 x 1.50

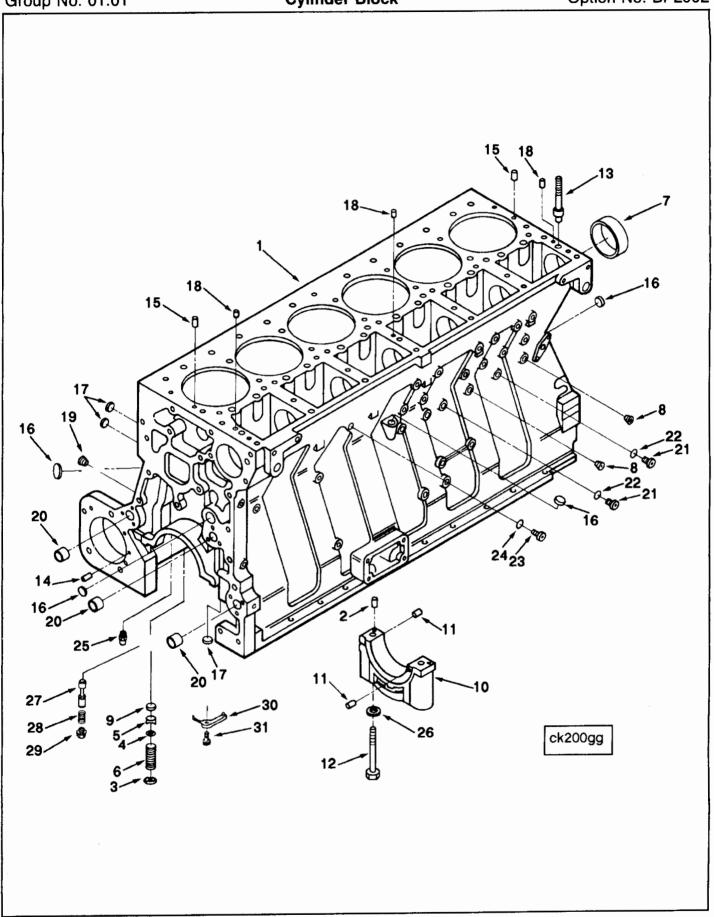


Page 8

Front Gear Cover

	FRONT GEAR COVER
Cover, Gear 1 2 3819496 Seal, Rectangular Ring 1 3803488 Kit, Oil Seal 1 3892085) Gasket, Carrier 1 3803489 Kit, Oil Seal 1 3803487 Kit, Oil Seal 1 3803487 Gasket, Carrier 1 3892082) Gasket, Carrier 1 3892084 Ring, Clamping 1 3803487 Kit, Oil Seal 1 3803487 Kit, Oil Seal 1 38032084 Ring, Clamping 1 3803487 Seal, Oil 1 38032084 Ring, Clamping 1 38032084 Rin	Cover, Gear 1 3819496 Seal, Rectangular Ring 1 3892085 Seal, Rectangular Ring 1 3892085 Seal, Oil 1 3892086 Ring, Clamping 1 3892086 Ring, Clamping 1 3892086 Seal, Oil 1 3892082 Seal, Oil 1 3892084 Ring, Clamping 1

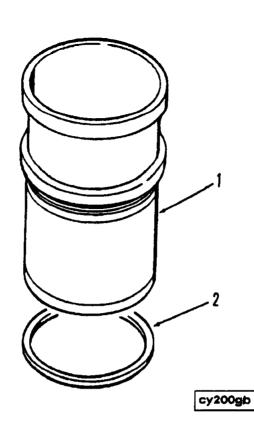
Page 9



Page 10

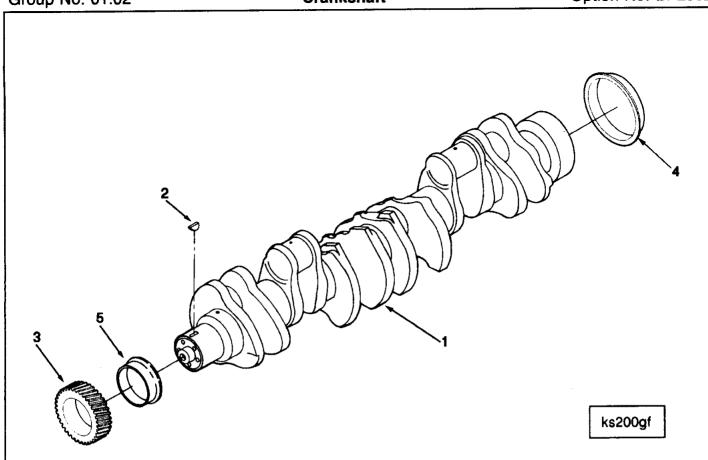
aio	up No. 01.01	Cylinder Block		Option No. BF2932
Ref No.	Part Number	Part Name	Req	Remarks
1 2 3 4 5 6 7 8 9 10 11 10 12 13 14 15 16 17 18 19 20 21 22 23 24 25 26 27 28 29 30 31	3803324 (3883666) 148555 179063 3014754 3014756 3820566 3008466 3026758 3801279 (3027490) 3028252 3026961 3027493 3031921 70550 142207 3007635 3007632 3008446 3008468 3026231 3037536 (3040813) 3037537 3046202 (3040810) 3046201 3069728 3019631 3068979 3010146 3821725 3071032 3070393	CYLINDER BLOCK OPTION BP2902 Assembly, Cylinder Block Block, Cylinder Dowel, Pin Plug, Retainer Washer, Plain Disc, Valve Spring, Compression Bushing Plug, Pipe Seat, Prs Regulator Valve Cap, Main Bearing Cap, Main Bearing Screw, Hexagon Head Cap Stud Dowel, Pin Dowel, Pin Plug, Expansion Plug, Expansion Dowel, Ring Plug, Threaded Plug, Threaded Seal, O Ring Plug, Threaded Seal, O Ring Sensor, Viscosity Washer, Plain Plunger, Prs Regulator Spring, Compression Plug, Retainer Nozzle, Piston Cooling Screw, Hex Flange Head Cap	1 1 2 1 1 1 1 7 2 1 1 1 1 2 6 14 7 1 2 4 8 3 1 3 4 1 1 1 1 1 1 6 6	No. 4 Only. No. 4 Only. No. 1,2,3,5,6,7. M14 x 1.50 x 156 M10 x 1.00 x 50 5/16 x 1/2 inch 7/16 x 1 inch 1 inch 0.387 mm 6.00 x 12.00 mm 1/2 NPT 19.23 mm 9/16 -18 inch 3/4 NPT M10 x 1.50 x 25

Page 11



Ref No.	Part Number	Part Name	Req	Remarks	
		CYLINDER LINER KIT			
ı		OPTION BP2902			
	3803297	Kit, Cylinder Liner	6		
1	(3064627)	Liner, Cylinder	1		
2	3047188	Seal, Rectangular Ring	. '		
		LINER SHIM			
	3032623	Shim	A/R	0.005 inch	
ı	3034663	Shim	A/R	0.008 inch	
١					
1					
ı					
	İ				

Page 12



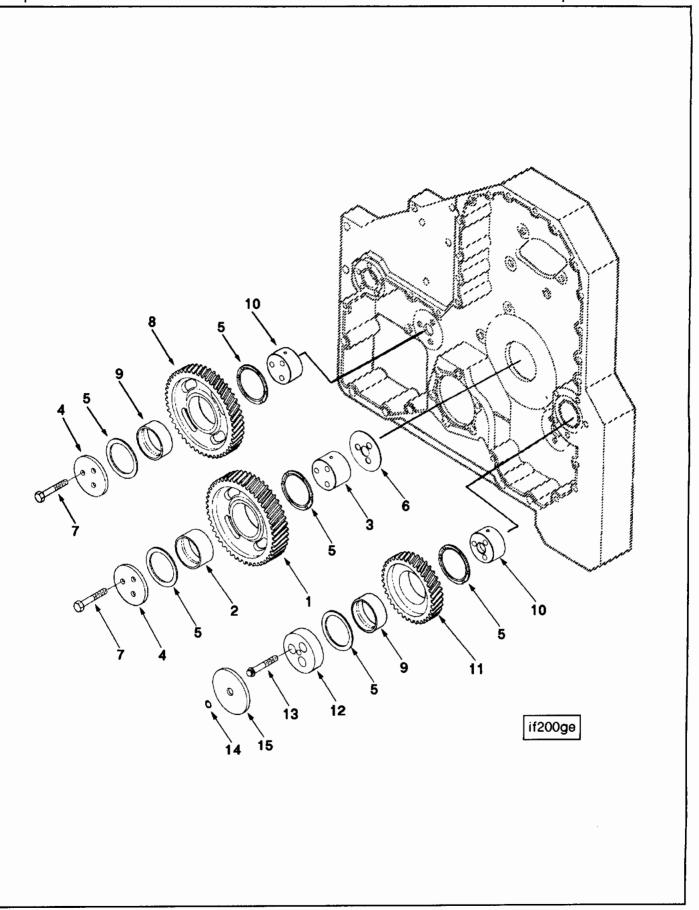
Ref No.	Part Number	Part Name	Req	Remarks
		CRANKSHAFT OPTION BP2902		
1 2 3	3819624 S-300 3038984	Crankshaft, Engine Key, Plain Woodruff Gear, Crankshaft	1 1 1	
		REPAIR PARTS		
4 5	3819774 3820918	Sleeve, Wear Sleeve, Wear	1 1	
	:			
:				

Page 13

Page 14

	up No. 01.02.1	Main Bearings		Option No. BF2902
Ref No.	Part Number	Part Name	Req	Remarks
		MAIN BEARINGS OPTION BP2902		
1 2 3	3801150 3016770 3016780 3822062	Set, Bearing Main Bearing, Main Bearing, Main Bearing, Thrust	1 7 7 4	Std. Upper Lower No. 4 Main
1 2 3	3801151 3016771 3016781 3822062	Set, Main Bearing .010 Bearing, Main Bearing, Main Bearing, Thrust	1 7 7 4	.010 inch Oversize Upper Lower No. 4 Main
1 2 3	3801152 3016772 3016782 3822062	Set, Main Bearing .020 Bearing, Main Bearing, Main Bearing, Thrust	1 7 7 4	.020 inch Oversize Upper Lower No. 4 Main
1 2 3	3801153 3016773 3016783 3822062	Set, Main Bearing .030 Bearing, Main Bearing, Main Bearing, Thrust	1 7 7 4	.030 inch Oversize Upper Lower No. 4 Main
1 2 3	3801154 3016774 3016784 3822062	Set, Main Bearing .040 Bearing, Main Bearing, Main Bearing, Thrust	1 7 7 4	.040 inch Oversize Upper Lower No. 4 Main
	3050589	OVERSIZE THRUST BEARING Bearing, Thrust	4	.010 inch Oversize

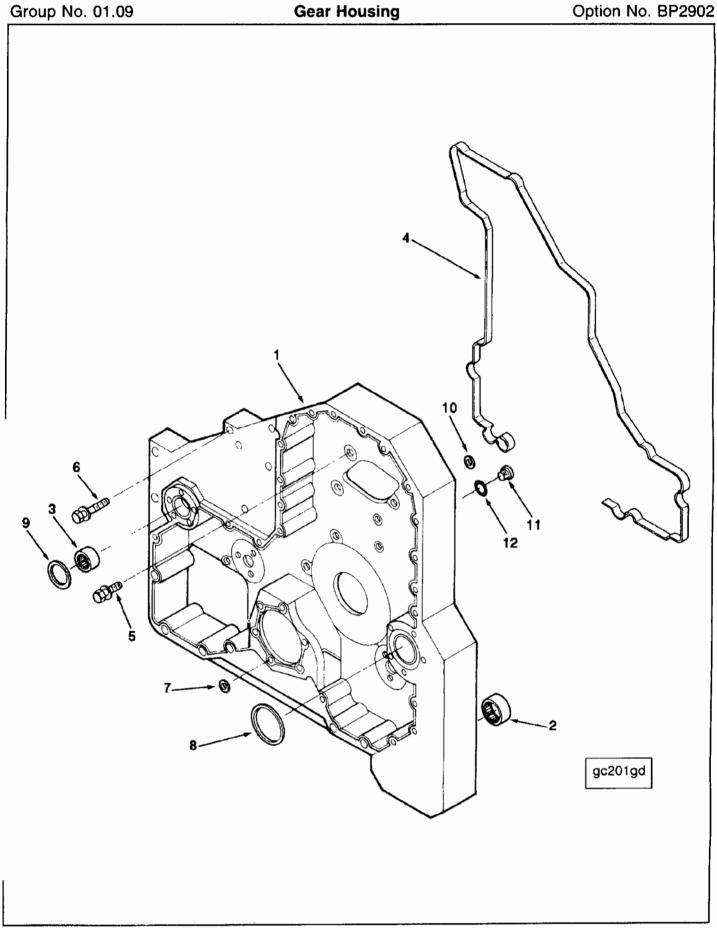
Page 15



Page 16

Grou	up No. 01.07	ldler Gears		Option No. BP2902
Ref No.	Part Number	Part Name	Req	Remarks
		IDLER GEARS		
		OPTION BP2902		For low noise front end. With hydraulic pump idler gear for SAE "A" drive.
		CAMSHAFT IDLER GEAR		
	3038986	Gear, Idler	1	
1 1	(3038985)	Gear, Idler	1 1	
3	3026188 3026166	Bushing Shaft, Idler		
4	3026233	Retainer, Gear	1	
5	3027769	Bearing, Thrust Plate, Thrust Bearing Wear	2	
6 7	3041038 3039398	Screw, Hexagon Head Cap	3	M10 x 1.50 x 60
		WATER PUMP IDLER GEAR		
	3038988	Gear, Idler	1	
8	(3038987)	Gear, Idler	1 1	
9	3026189 3026233	Bushing Retainer, Gear	1 1	
5	3027769	Bearing, Thrust	2	
7	3039398 3026167	Screw, Hexagon Head Cap Shaft, Idler	3	M10 x 1.50 x 60
10	3020107	HYDRAULIC PUMP IDLER GEAR	1	
		HYDRAULIC FOMP IDLER GEAR		Hydraulic pump idler gear for normal capacity SAE "A" drive
	3038996	Gear, Idler	1	
11	(3038995) 3026189	Gear, Idler Bushing	1 1	
5	3027769	Bearing, Thrust	2	
10	3882902	Spacer, Hydraulic Pump	1	
12	3882528	Retainer, Gear Screw, Twelve Point Cap	1 3	M10 x 1.50 x 60
13	3882922 3883510	Seal, Rectangular Ring	1 1	W10 X 1.30 X 00
15	3882513	Spacer, Mounting	1	

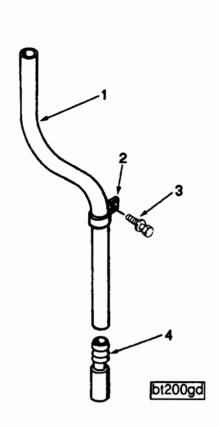
Page 17



Page 18

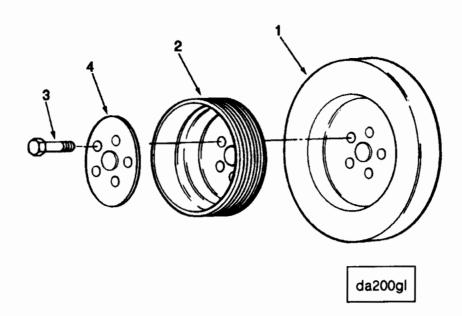
aroup No. 01.09	Gear Housi	ng ,	Option No. BP290
Ref No. Part Number	Part Name	Req	Remarks
Ref Bort Number			

Page 19



Ref No.	Part Number	Part Name	Req	Remarks
		BREATHER PLUMBING OPTION BR2019		Breather plumbing vents to fuel pump side. Internal breather valve cover. Use with or without engine brake, aftercooler or rear PTO applications.
1 2 3 4	144044 107460 3818060 3819475	Hose, Plain Clip Screw, Captive Washer Cap Tube, Breather	1 1 1	арріісаtions.

Page 20



Ref No.	Part Number	Part Name	Req	Remarks
		VIBRATION DAMPER OPTION DA2027		Single vibration damper mounted external to gear cover with polyvee crankshaft pulley mounted external and direct to crankshaft. Use with low noise front end and belt driven fan arrangements.
1 2 3 4	3819976 3819407 3820205 3882675	Damper, Vibration Pulley, Crankshaft Screw, Hexagon Head Cap Plate, Clamping	1 1 5 1	M14 x 1.50 x 50

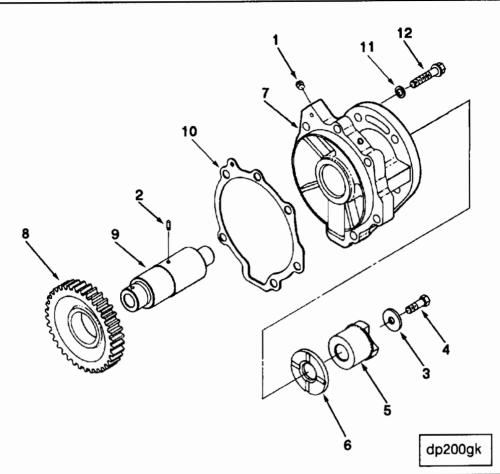
Page 21

Page 22

Accessory Drive Cover Plate

No. Part Number Part Name No. ACCESSORY DRIVE COVER PLATE		up No. 09.01.1	Accessory Drive Cove	Pla	te Option No. DF2025
OPTION DF2025 3820754 (3819638) 2025354 3821846 3821846 53883042 563819521 Screw, Hex Flange Head Cap 73883395 Cover plate for hydraulic pump drive opening. To be used when no future pump adapter is required. Cover plate for hydraulic pump drive opening. To be used when no future pump adapter is required. Cover plate for hydraulic pump drive opening. To be used when no future pump adapter is required. M10 x 1.50 x 35 M10 x 1.50 x 20 M10 x 1.50 x 20 M10 x 1.50 x 35	Ref No.	Part Number	Part Name	Req	Remarks
	1 2 3 4 5 6 7	3820754 (3819638) 3025354 204048 3821846 3883042 3819521 3883395	ACCESSORY DRIVE COVER PLATE OPTION DF2025 Support, Hydraulic Pump Adapter, Hydraulic Pump Bearing, Needle Plate, Cover Screw, Captive Washer Cap Seal, O Ring Screw, Hex Flange Head Cap Screw, Hexagon Head Cap	1 1 1 1 2 1 2	Cover plate for hydraulic pump drive opening. To be used when no future pump adapter is required. M10 x 1.50 x 35 M10 x 1.50 x 20

Page 23



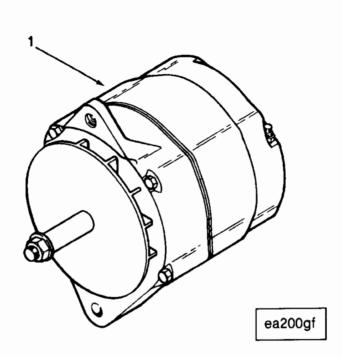
Ref No.	Part Number	Part Name	Req	Remarks
	3054619	FUEL PUMP DRIVE OPTION DP2014 Shaft & Gear, Acc Drive		Fuel pump accessory drive arrangement. For use without air compressor.
1 2 3 4 5 6 7	3008465 S-3193 170664 129510 3000175 3028309 3054618 3041048	Plug, Pipe Pin, Groove Washer, Piain Screw, Hexagon Head Cap Hub, Jaw Coupling Bearing, Thrust Support, Accessory Drive Gear & Shaft	2 1 1 1 1 1 1 1	1/8 NPT 3/16 inch. 3/8 - 16 x 1 inch
2 8 9 10 11 12	3882885	Pin, Groove Gear, Accessory Drive Shaft, Accessory Drive Gasket, Acc Drive Support Washer, Plain Screw, Hex Flange Head Cap	1 1 1 1 6	3/16 inch. M10 x 1.50 x 40

Page 24



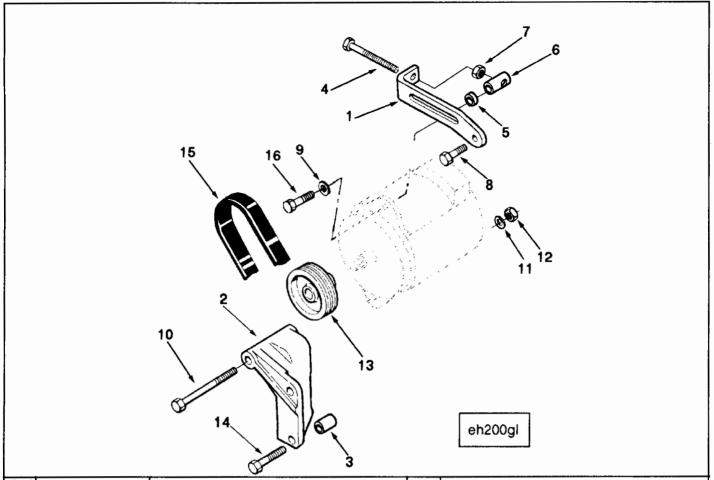
Ref No.	Part Number	Part Name	Req	Remarks
		THERMOSTAT		
		OPTION EC8095		
1	201737	Thermostat	1	Start to open 177 - 182 degrees Fahrenheit. Full open 202 degrees Fahrenheit. Normal oper. temp. 180 degrees Fahrenheit.

Page 25



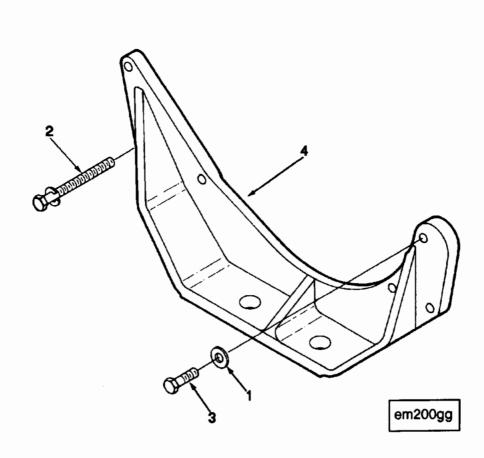
Ref No.	Part Number	Part Name	Req	Remarks
		ALTERNATOR		
		OPTION EE8080		24-Volt Delco-Remy
1	3016627	Alternator	1	
1				
1				
Ì				

Page 26



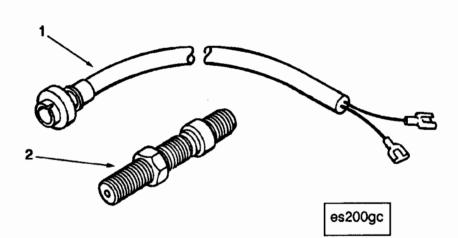
Ref No. Part Numb	er Part Name	Req	Remarks
	ALTERNATOR MOUNTING OPTION EH2001		Alternator mounting and drive components for Delco-Remy and Leece-Neville alternator. For use with Cummins supplied alternator mounted on exhaust side of engine, with one piece support bracket and driven from the water pump pulley.
1 3821836 2 3883158 3 3883157 4 3040245 5 3029507 6 3820876 7 3044360 8 3335059 9 3009330 10 70111 11 203310 12 70897 13 3046204 14 3017506 15 3037425 16 S-120	Link, Adjusting Support, Alternator Spacer, Mounting Screw, Hexagon Head Cap Spacer, Mounting Retainer, Adjusting Screw Nut, Regular Hexagon Screw, Hexagon Head Cap Washer, Plain Screw, Hexagon Head Cap Washer, Plain Nut, Lock Pulley, Alternator Screw, Hexagon Head Cap Belt, V Ribbed Screw, Hexagon Head Cap	1 1 2 1 1 1 1 1 1 1 2 1 1	M10 x 1.50 x 170 M10 x 1.50 M12 x 1.75 x 30 1/2 - 20 x 6 inch 1/2 - 20 UNF M10 x 1.50 x 70 3/8 - 16 x 1 3/4 inch

Page 27

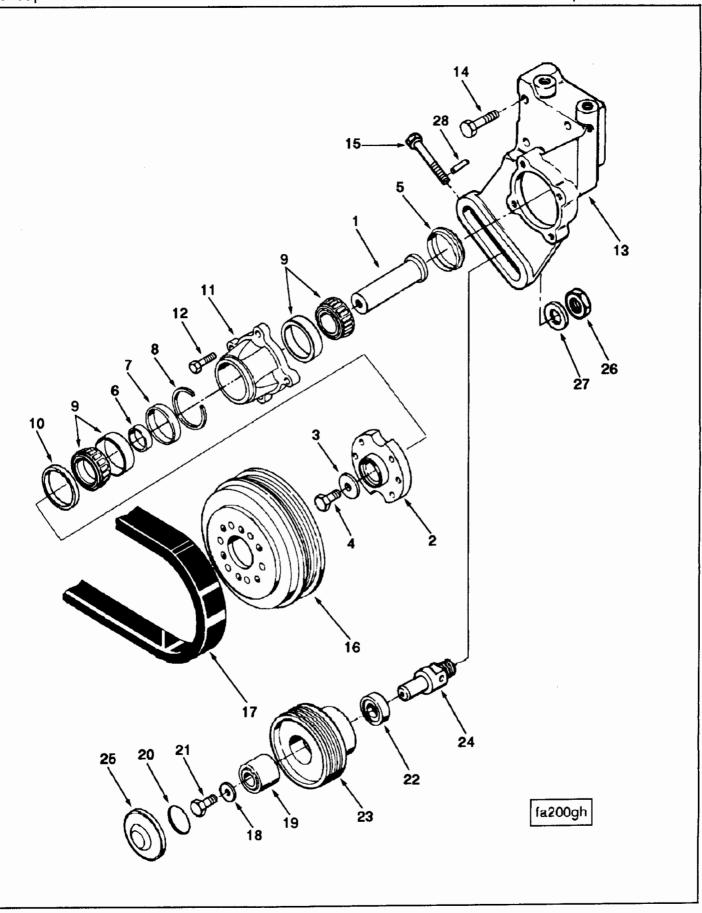


Ref No.	Part Number	Part Name	Req	Remarks
		FRONT ENGINE SUPPORT OPTION EM2022		Two hole cast iron front engine support. OEM attachement point is 119.12mm from front face of block. Engine mount bolt pattern for use with low noise front end.
1 2 3 4	3009330 3892105 3820988 3819498	Washer, Plain Screw, Captive Washer Cap Screw, Hexagon Head Cap Support, Front Engine	1 5 1 1	M10 x 1.50 x 100 M10 x 1.50 x 35

Page 28

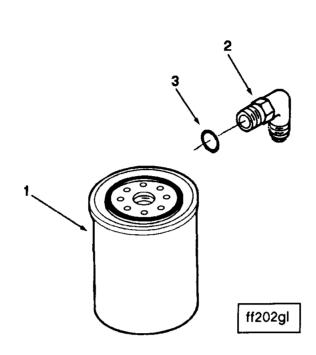


Ref No.	Part Number	Part Name	Req	Remarks
		MAGNETIC PICKUP		
		OPTION EO2701		5/8 - 18 UNF magnetic pickup for use with SAE # 1 and # 0 flywheel housings. Required with Woodard 2301 electro- hydraulic governors, American Bosch governors, Cummins EFC governors, tachometers, and speed switches.
1 2	213273 213272	Harness, Wiring Pickup, Magnetic	1 1	



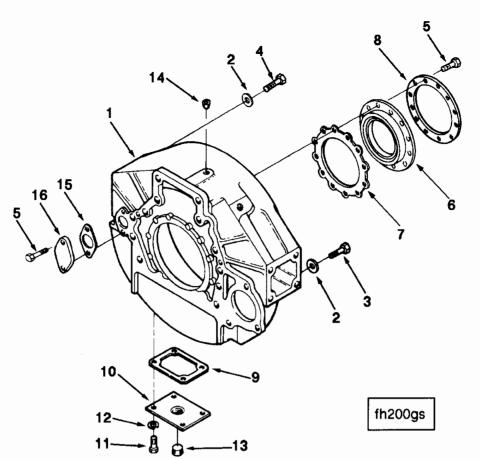
Page 30

alot	ıp No. 08.03	Fan Drive		Option No. FA205
Ref No.	Part Number	Part Name	Req	Remarks
		FAN DRIVE OPTION FA2059		Belt driven fan 1.0:1.0 ratio. 13 inch (330mm fan center. Rotates same direction as crankshaft. Includes idler assembly,fan hub, belt and fan pulley mounted to engine. Use with low noise front end.
1 2 3 4 5 6 7 8 9	3065358 3027676 3027677 3027686 3335044 3063844 217008 217011 3001280 3001281 3027675	Hub, Fan Shaft, Fan Hub Flange Washer, Plain Screw, Hexagon Head Cap Cover, Fan Hub Spacer, Bearing Spacer, Bearing Ring, Retaining Bearing, Roller Seal, Oil	1 1 1 1 1 1 1 2 1	M10 x 1.50 x 25
11 12 13 14 15 16 17 18 19 20 21	3037597 3034836 3819983 3892354 3040245 3046206 3034942 3062602 3003163 3027681 3062601 3335044	Hub, Fan Screw, Hexagon Head Cap Support, Fan Screw, Hexagon Head Cap Screw, Hexagon Head Cap Screw, Hexagon Head Cap Pulley, Fan Belt, V Ribbed Pulley, Idler Tla Washer, Plain Bearing, Roller Seal, O Ring Screw, Hexagon Head Cap	1 4 1 3 1 1 1 1 1 1	M10 x 1.50 x 30 M10 x 1.50 x 170 M10 x 1.50 x 25
22 23 24 25 26 27 28	3027680 3060883 3819920 3060884 3034319 3034320 107695	Seal, Oil Pulley, Idler Shaft, Idler Cover, Idler Pulley Nut, Regular Hexagon Washer, Plain Pin, Roll	1 1 1 1 1	M20 x 1.50



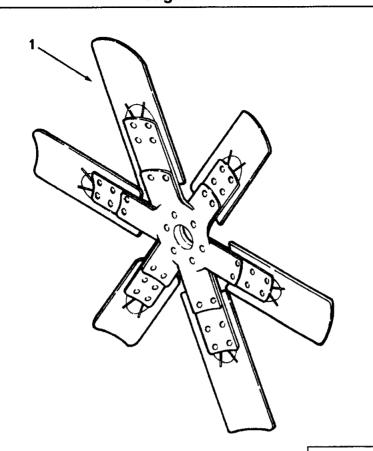
Ref No.	Part Number	Part Name	Req	Remarks
		FUEL FILTER		
		OPTION FF2119		Single spin-on fuel filter mounted to fuel pump. Includes 90 degree fuel inlet fitting.
1	3315847 129859	Filter, Fuel Elbow, Male Union	1	
2 3	3040817	Seal, O Ring	i	
	:			
j				
ļ				

Page 32



Ref No.	Part Number	Part Name	Req	Remarks
		FLYWHEEL HOUSING		
		OPTION FH2147		SAE #1 aluminum flywheel housing, dry application. Starter location in No. 3 quadran
- 1	3073982	Housing, Flywheel	1	
2	127316	Washer, Plain	12	
3	3022148	Screw, Hexagon Head Cap	12	M16 x 2.00 x 55
4	3018006	Screw, Hexagon Head Cap	2	M16 x 2.00 x 45
5	3025802	Screw, Hexagon Head Cap	14	M8 x 1.25 x 20
	3803354	Kit, Oil Seal	1 1	
6	(3883774)	Seal, Oil	1 1	
7	3883659	Gasket, Carrier		
8	3883622	Ring, Clamping		
9	182459	Gasket, Water Header Cover	- 1 11	
10	200685	Plate, Cover		M40 × 4 50 × 05
11	3335044	Screw, Hexagon Head Cap	4	M10 x 1.50 x 25
12	409065	Washer, Lock	4	3/4 NPT
13	3008469 S-908	Plug, Pipe		3/8 NPT
14	3026134	Plug, Pipe Gasket, Cover Plate	1 41	3/6 14/- 1
15 16	3026135	Cover, Access Hole		
10	3020133	Oover, Access Hole	· •	

Page 33



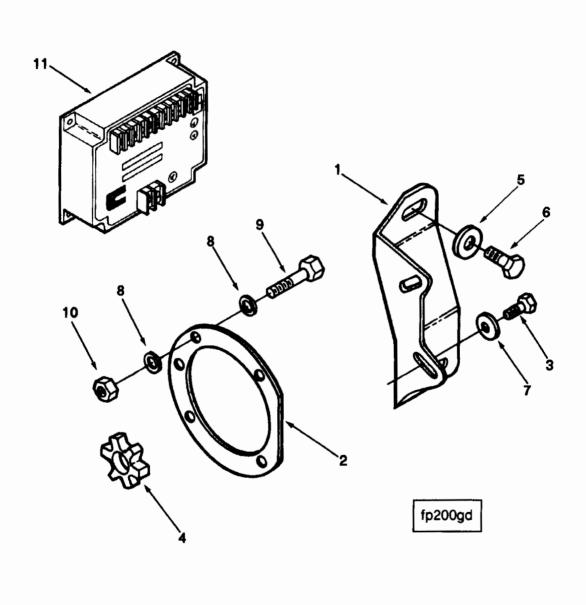
fn200ga

Ref No.	Part Number	Part Name	Req	Remarks
		ENGINE FAN		
		OPTION FN3210		32" diameter right hand blower fan. 2" pilo and 3.5" bolt circle.
1	3033414	Fan, Engine	1	
١	:			
			į	

Page 34

NOTES

A Diesel Medic Parts Manual

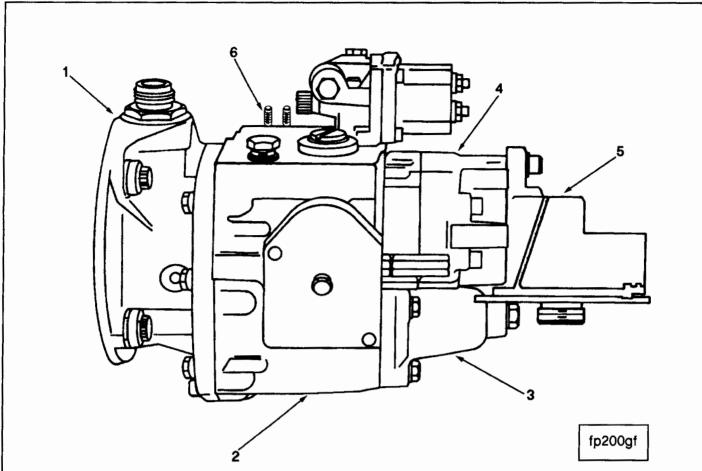


Page 36

Option No. FP2076

Group No. 05.01

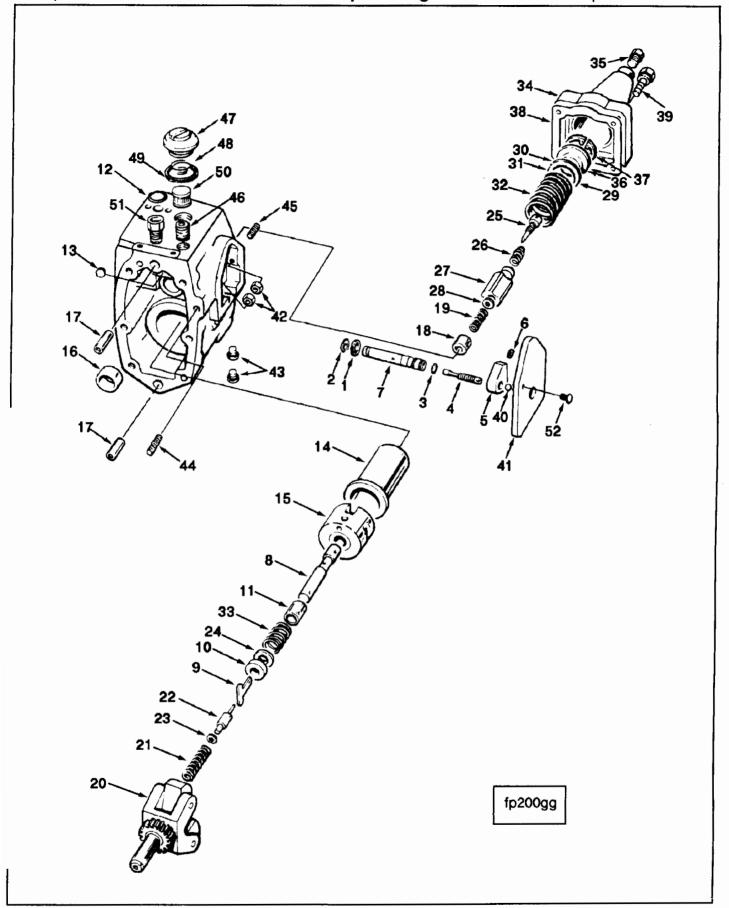
Cummins EFC Governor



Ref No. Part Nu	ımber Part Name	Req	Remarks
	FUEL PUMP OPTION FP2841 Assembly, Fuel Pump Fuel Pump Front Cover Fuel Pump Housing Spring Pack Cover Fuel Pump Gear Fuel Pump Damper	Req	PTG fuel pump without mechanical tach drive 24 volt EFC governor actuator, normally closed. Pump mounted fuel filter. Breakdown on page 43 Breakdown on page 41 Breakdown on page 41 Breakdown on page 44 Breakdown on page 45 Breakdown on page 46

Page 38

NOTES



Page 40

	тр но. оз.от. т	Tuell unip troud	 -	
Ref	Part Number	Part Name	Req	Remarks
No.			 	
		FUEL PUMP HOUSING	1 1	
		OPTION FP2841	1 1	
	3059646	Assembly, Fuel Pump Hsg	1 1	
1	AR-41010	Assembly, Throttle Shaft	1	}
1 1	100478	Seal, O Ring	1 1	
2	163945	Ring, Retaining		
3	213768	Seal, O Ring Screw, Fuel Pump Adjusting	i	1/4 - 28 x 1 3/4 inch
4	3006175 3006343	Stop, Throttle Lever		
5	3006343	Screw, Set Hex Flat S'k't	2	1/4 - 28 x 3/8 inch
6	3046680	Shaft, Throttle	1	
I 'I	3040760	Assy., Governor Plunger	1	
8	3040750	Plunger, Governor	1	
9	70690	Driver, Governor Plunger	1	
10	3027633	Bearing, Thrust	1 1	
11	3048557	Spacer, Mounting		
12	3068981	Body, Fuel Pump	2	
13	214139 3036970	Ball, Plug AFC Housing, Spring Pack	1	
14	3058555	Barrel, Governor	1 1	ì
15	100193	Bushing, Tach Drive	1	
17	118227	Dowel, Ring	2	
18	140417	Plunger, Idle	1	
19	3018767	Spring, Compression	1	
20	3024991	Assy., Governor Carrier	1 1	
21	143854	Spring, Compression	1 1	
22	144178	Plunger, Gov.Wgt. Assist	7	
23	144179	Shim Shim	1 1	.005 inch
24	101841 101842	Shim	1 1	.010 inch
24 24	101843	Shim	1	.020 inch
25	70716	Screw, Knurled	1	#12 - 28 x 1 1/4 inch
26	3032014	Spring, Compression	1	
27	3036472	Guide, Idle Spring	1 1	4/0 (
28	70715	Washer, Plain	1	1/8 inch
29	70717	Shim	6	.021 inch .010 inch
30	70717-A	Shim Shim	l i	.0060 inch
31	70717-B 179068	Shim	1	.007 inch
31	189800	Shim	1	.007 inch
31	3036897	Spring, Governor Max.	1	
33		Spring, Compression	1 1	
34	3065376	Cover, Spring Pack	1 1	
35	3065383	Plug, Threaded	1 1	
36	70713	Retainer, Spring	1	
37	S-16240	Ring, Retaining	2	
38		Gasket, Spring Pack Flange Screw, Captive Washer Cap	2	1/4 - 20 x 1 1/8 inch
39	3017051 213769	Plug, Ball	1 1	= 7
40	3000446	Cover, Fuel Control	1	
41	S-270	Nut, Regular Hexagon	2	1/4 - 28 UNF
43		Plug, Threaded	4	
44		Screw, Socket Set	2	1/4 - 28 x 1 1/2 inch
45	110058	Nut, Fuel Pump Adjusting	1	1/4 - 28 UNF
46		Plug, Pipe	1 1	1/4 NPT
47		Cap, Fuel Pump Filter	1 1	
48	70700	Spring, Compression Seal, Rectangular Ring	1 1	
49		Screen, Filter	li	
51	3020850	Connector, Female	1 1	
52		Screw, Drive	4	3/16 inch
"				
1				

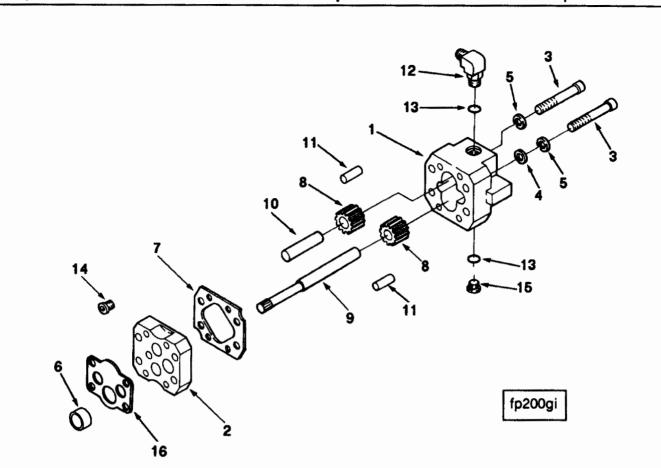
Page 41

Page 42

fp200gm

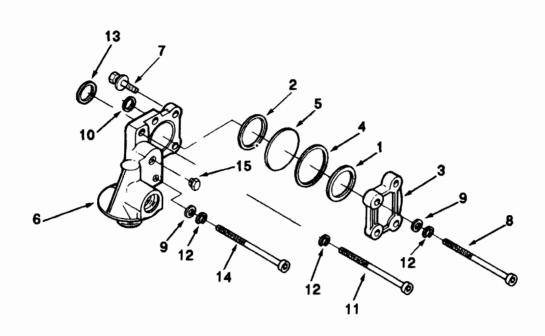
	up 140. 05.01.2	Tuerramp from 00	1	
Ref No.	Part Number	Part Name	Req	Remarks
1 2 3 4 5 6 7 8 9 10 11 12 13 14 15 16 17 18 19 20 21 22 23 24	3040815 (3040816) 3040817 3052860 3062676 S-607 103089 118226 3017051	FUEL PUMP FRONT COVER OPTION FP2841 Assy., Pump Front Cover Screw, Hexagon Head Cap Washer, Plain Hub, Jaw Coupling Key Assy., Cover and Bushing Bushing Cover, Fuel Pump Assy., Main Drive Bearing, Ball Shaft, Fuel Pump Ring, Retaining Gear, Fuel Pump Adapter, Spline Plug, Threaded Plug, Threaded Plug, Threaded Seal, O Ring Spacer, Mounting Seal, Oil Washer, Lock Washer, Lock Washer, Plain Screw, Socket Head Cap Screw, Captive Washer Cap Gasket, Fuel Pump Gasket, Front Cover Spacer, Mounting Screw, Twelve Point Cap	1 1 1 1 1 1 1 1 1 1 1 1 1 1 1 1 1 1 1 1	#10 1/8 inch #10 - 24 x 1 1/4 inch 1/4 - 20 x 1 1/8 inch 1/4 - 20 x 1 1/8 inch

Page 43



Ref No.	Part Number	Part Name	Req	Remarks
		FUEL PUMP GEAR		
		OPTION FP2841		3/4 inch Gear pump.
	3034243	Assy., Fuel Pump Gear		
1	(3033729)	Housing, Fuel Pump Gear	1	
2	(3033726)	Cover, Fuel Pump Gear	1	
3	70790	Screw, Socket Head Cap	2	1/4 - 20 x 2 1/2 inch
4	70704	Washer, Plain	2	1/4 inch
5	181466	Washer, Lock	2	1/4 inch
6	3033719	Dowel, Ring	1	
7	110855	Gasket, Fuel Pump	1	
	3016609	Gear and Shaft	1]	
8	119363	Gear, Fuel Pumping	1	
9	100215	Shaft, Fuel Pump Drive	1	
- 1	3019616	Gear and Shaft	1	
8	119363	Gear, Fuel Pumping	1	
10	175864	Shaft, Fuel Pump	1	
11	64816-A	Dowel, Pin	2	
12	3033740	Valve, Check	1	
13	3034412	Seal, O-Ring	1	
14	3050624	Valve, Pressure Regulator	1	
15	3033742	Plug, Threaded	1	
13	3034412	Seal, O-Ring	1	
16	3026163	Gasket, Fuel Pump	1	
3	70790	Screw, Socket Head Cap	4	1/4 - 20 x 2 1/2 inch
5	181466	Washer, Lock	4	1/4 inch

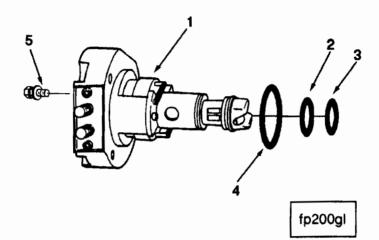
Page 44



fp201gf

Ref No.	Part Number	Part Name	Req	Remarks
1 2 3 4 5 6 7 8 9	3026198 100099 139988 153338 160514 202897 205451 3017051 S-174-C 70704	FUEL PUMP DAMPER OPTION FP2841 Damper, Fuel Pump Seal, Rectangular Ring Seal, Rectangular Ring Cover, Plate Washer, Plain Diaphragm, Damper Head, Fuel Filter Screw, Captive Washer Cap Screw, Socket Head Cap Washer, Plain	1 1 1 1 1 2 2 4	1/4 - 20 x 1 1/8 inch 1/4 - 20 x 3 1/2 inch 1/4 inch
10 11 11 12 13 14 15	151900 133538 181466 213079 153346 3025460	Seal, Rectangular Ring Screw, Socket Head Cap Washer, Lock Seal, Rectangular Ring Screw, Socket Head Cap Plug, Pipe	1 1 1 1	1/4 - 20 x 3 1/4 inch 1/4 inch 1/4 - 20 x 4 inch 1/8 NPT

Page 45



Ref No.	Part Number	Part Name	Req	Remarks
		EFC GOVERNOR ACTUATOR		
1		OPTION FP2841		
1 2 3 4	3063504 3042542 3066914 3048182	Actuator, EFC Governor Seal, O Ring Seal, O Ring Seal, O Ring	1 1 1 1	444 00 v 4 4/0 inch
5	3017052	Screw, Captive Washer Cap	5	1/4 - 20 x 1 1/8 inch
			ļ	

Page 46

NOTES A Diesel Medic Parts Manual

Page 48

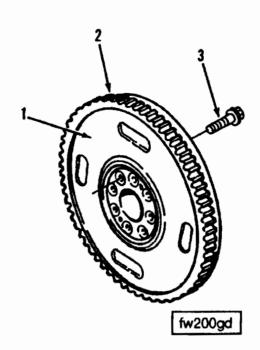
	up No. 06.03	Fuel lubing		Option No. F120006
Ref No.	Part Number	Part Name	Req	Remarks
12345678	3600873 3600875 3883244 3007024 203862 3900619 3820091	FUEL TUBING OPTION FT20006 Tube, Fuel Drain Tube, Fuel Drain Nut, Regular Hexagon Clamp, Tube Tee, Male Branch Screw, Hexagon Head Cap Connector, Female	1 1 1 1 2 1 1 3	M6 x 1.00 x 30

Page 49

Page 50

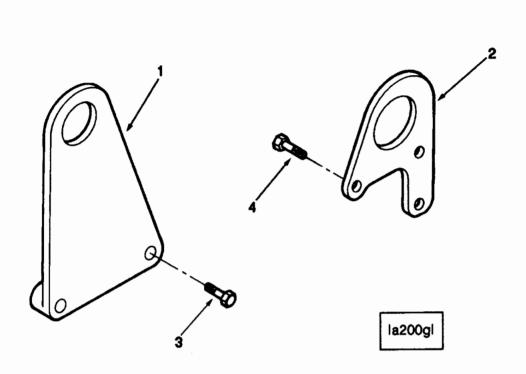
Grou	ър No. 05.04	Fuel Valve		Option No. FV8012
Ref No.	Part Number	Part Name	Req	Remarks
No. 1 2 3 4 5 6 7 8 9 10 11 12 13 14 15 16 17	3018453 3025458 129768 129838 196057 129886 129838 190876 3000266 129826 3034451 3034452 3054609 3065944 S-189-C 67684 181466 154087	FUEL VALVE OPTION FV8012 Valve, Shutoff Plug, Pipe Spring, Valve Shield, Shutoff Valve Seal, Rectangular Ring Disc, Valve Body, Shutoff Valve Knob Seal, O Ring Shaft, Shutoff Valve Housing, Actuator Disc, Actuator Solenoid Screw, Captive Washer Cap Screw, Socket Head Cap Washer, Plain Washer, Lock Seal, Rectangular Ring	1 1 1 1 1 1 1 1 1 1 1 1 1 1 1 1 1 1 1 1	24 volt DC rapid restart fuel valve suggested for automatic cranking system.

Page 51



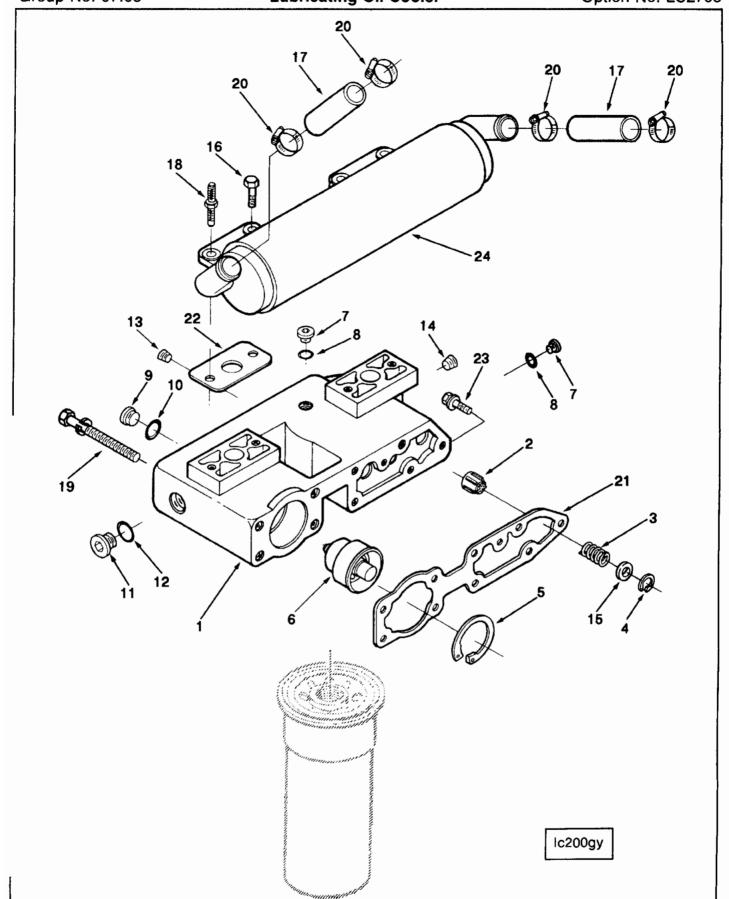
Ref No.	Part Number	Part Name	Req	Remarks
		FLYWHEEL AND RING GEAR		
		OPTION FW2102		Flywheel with 18.37 inch (467mm) diameter mounting flange. Can be used with Twin Disc SP-114-P.
	3027547	Flywheel	1	
1	(3027525) 4851	Flywheel Gear, Flywheel Ring		
3	3821676	Screw, Hexagon Head Cap	8	M14 x 1.50 x 35

Page 52

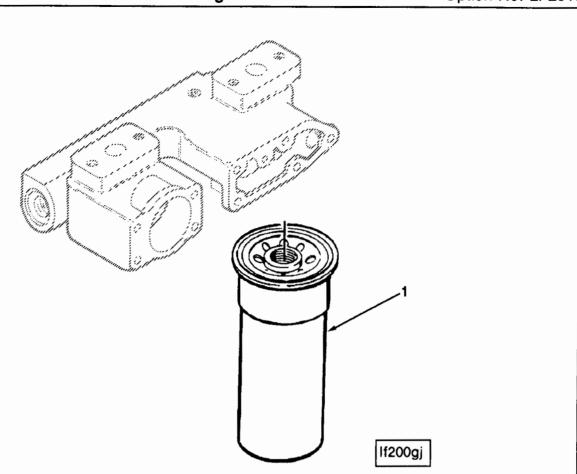


-				
Ref No.	Part Number	Part Name	Req	Remarks
		LIFTING BRACKET		
		OPTION LA2037		
1	3251557	Bracket, Lifting	1	Front
2	3035815	Bracket, Lifting	1 2	Rear M10 x 1.50 x 30
3	3335003 3335044	Screw, Hexagon Head Cap Screw, Hexagon Head Cap	2	M10 x 1.50 x 25
		3		

Page 53



Page 54



ef o.	Part Number	Part Name	Req	Remarks
7		LUBRICATING OIL FILTER		
		OPTION LF2018		Engine mounted combination full flow/bypas filter, with replaceable spin on cartridge. Location is on exhaust side of engine.
1	3825970	Element, Lub Oil Filter	1	
			İ	

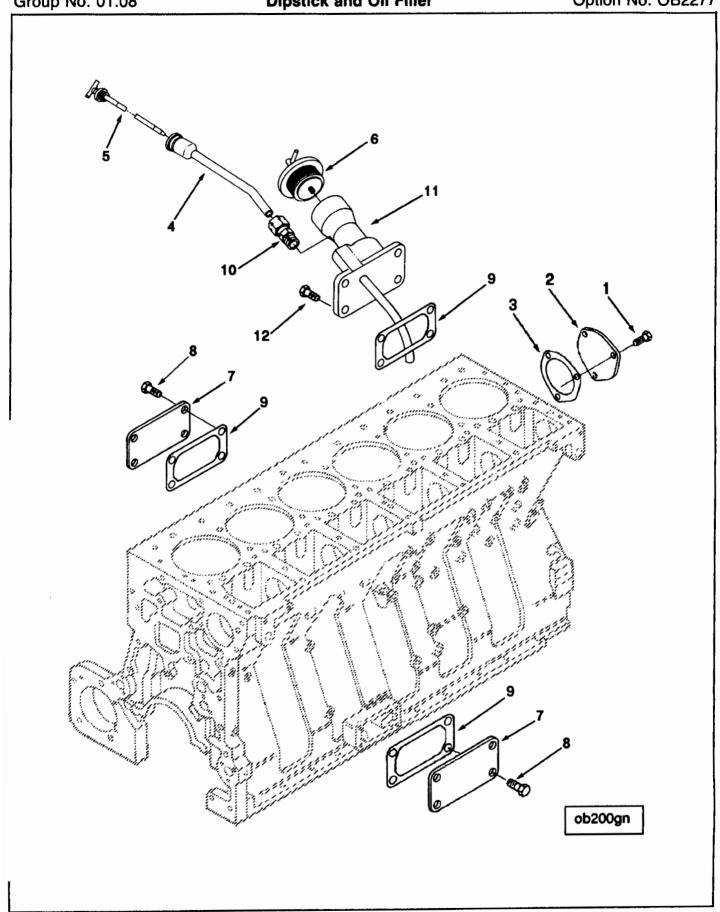
Page 56

NOTES

A Diesel Medic Parts Manual

Page 58

	up No. 07.06	o. 07.06 Lubricating Oil Pump Option i		Option No. LP2001
Ref No.	Part Number	Part Name	Req	Remarks
		LUBRICATING OIL PUMP		
Į į		OPTION LP2001		
i	0000044		1	
	3803241 (3820882)	Pump, Lubricating Oil Pump, Lubricating Oil		
1 1	3025124	Gear & Shaft	1	
`	(3021050)	Gear, Lub Oil Pumping	1	
ا ا	(3025114) 3610503	Shaft, Lub Oil Pump Screw, Socket Head Cap	1 4	M8 x 1.25 x 20
2	3818686	Cover, Lub Oil Pump	1	
4	3025123	Gear & Shaft	1	
	(3021050) (3025113)	Gear, Lub Oil Pumping Shaft, Lub Oil Pump	1 1	
5	3038992	Gear, Lubricating Oil Pump	i	
6	3820884	Body, Lubricating Oil Pump	1	
7	3033247	Seal, O Ring Seal, O Ring	1 1	
8 9	3033248 3820316	Screw, Hexagon Head Cap	3	M8 x 1.25 x 16
	0020010	,,		
		REPAIR BUSHING		
	3009376	Bushing	4	Service only
				·
			İ	
			1	•
			į	
i i				



Page 60

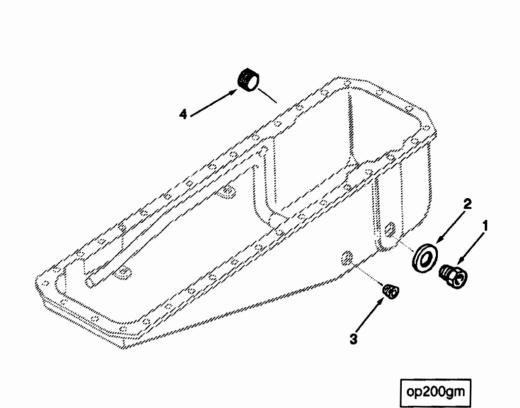
	up No. 01.08	Dipstick and Oil Fil		Option No. OB2277
Ref No.	Part Number	Part Name	Req	Remarks
	3009887	DIPSTICK AND OIL FILLER OPTION OB2277 Screw, Hexagon Head Cap	3	Dipstick and oil fill arrangement. Oil fill and dipstick located at rear on turbo side of engine. Use with rear sump oil pan. Dipstick calibrated for 9 gal high and 8 gal low at 0 degree power angle and 0 degree tilt. M10 x 1.50 x 22
1 2 3 4 5 6 7 8	3025295 3025296 165658 3893835 101322 3028684 3036230	Cover, Camshaft Gasket, Cover Plate Tube, Oil Gauge Dipstick Cap, Filler Cover, Hand Hole Screw, Hexagon Head Cap	1 1 1 1 2 8	M10 x 1.50 x 20
9 10 11 12	3883472 163759 3820463 3335044	Gasket, Hand Hole Connector, Tube Cover, Hand Hole Screw, Hexagon Head Cap	3 1 1 4	M10 x 1.50 x 25

Page 61

Page 62

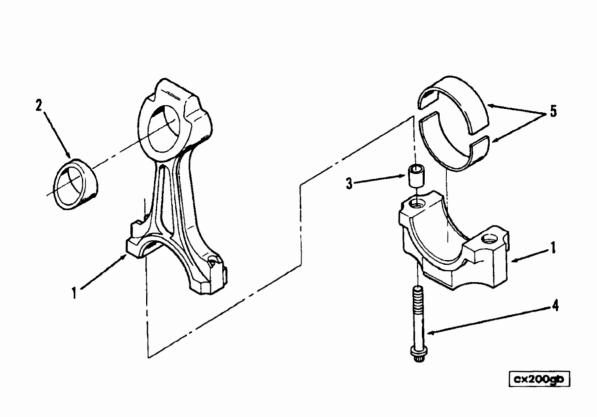
ap 140. 07.01			- Option 1101 Of 2000
Part Number	Part Name	Req	Remarks
	OIL PAN OPTION OP2056		Rear sump steel stamped oil pan. High level - 9.0 U.S. gallon (34.1 litre) Low level - 7.0 U.S. Gallon (26.5 litre) Angularity: Front down - 25 degrees. Front up - 25 degrees Side to side - 35 degrees.
(3077446) 3070759 3900630 3882733 3032787	Pan, Oil Tube, Lub Oil Suction Screw, Hex Flange Head Cap Gasket, Oil Pan Seal, O Ring	1 1 3 1 2 1	M8 x 1.25 x 20
3819448	Screw, Captive Washer Cap	32	M10 x 1.50 x 30
	3077448 (3077446) 3070759 3900630 3882733 3032787 3882346	Part Number Part Name OIL PAN OPTION OP2056 3077448 Pan, Oil Pan, Oil Pan, Oil Pan, Oil Tube, Lub Oil Suction Screw, Hex Flange Head Cap Gasket, Oil Pan Seal, O Ring Tube, Lub Oil Transfer	Part Number Part Name Req OIL PAN OPTION OP2056 0PTION OP2056 3077448 Pan, Oil Pan, Oil Pan, Oil Tube, Lub Oil Suction Screw, Hex Flange Head Cap Gasket, Oil Pan Seal, O Ring Seal, O Ring Tube, Lub Oil Transfer 1

Page 63



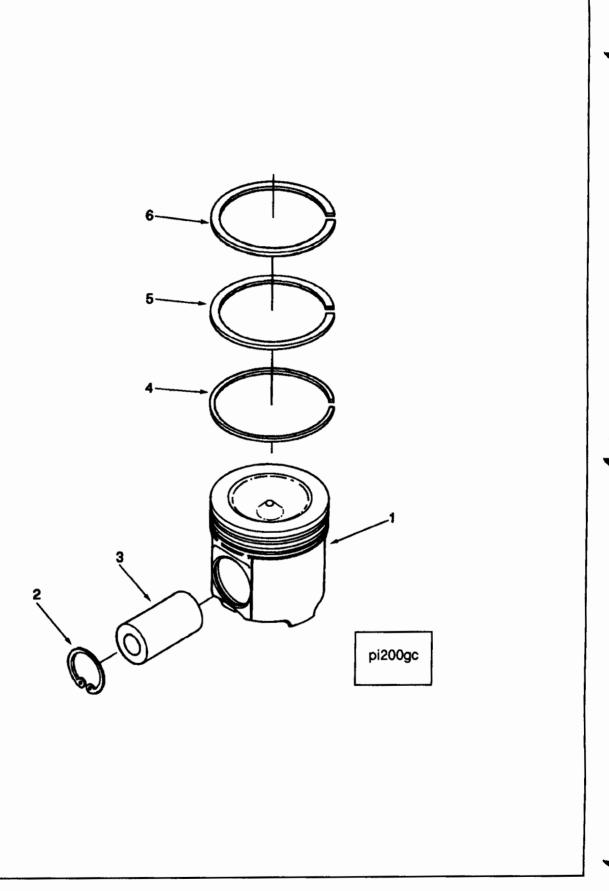
Ref No.	Part Number	Part Name	Req	Remarks
		OIL PAN PLUMBING OPTION OP2708		
1 2 3 4	3055069 67946 3008468 3008470	Plug, Threaded Washer, Plain Plug, Pipe Plug, Pipe	1 1 1 1	1 - 18 inch 1/2 NPT 1 NPT

Page 64



Ref No.	Part Number	Part Name	Req	Remarks
		CONNECTING ROD		
		OPTION PP1429		CPL 1429, 1800 RPM governed speed
		OPTION PP1443	}	CPL 1443, 1500 RPM governed speed
		OPTION PP1444		CPL 1444, 1200 RPM governed speed
1 2 3 4	3820302 (3820301) 3820303 3027106 3027108	Assembly, Connecting Rod Rod, Connecting Bushing Dowel, Ring Screw, Connecting Rod Cap CONNECTING ROD BEARING	6 1 2 2	M14 x 1.50 x 91
55555	3016760 3016761 3016762 3016763 3016764	Bearing, Connecting Rod Bearing, Connecting Rod Bearing, Connecting Rod Bearing, Connecting Rod Bearing, Connecting Rod	12 12 12 12 12	Std. 0.25 mm Oversize 0.50 mm Oversize 0.75 mm Oversize 1.00 mm Oversize

Page 65

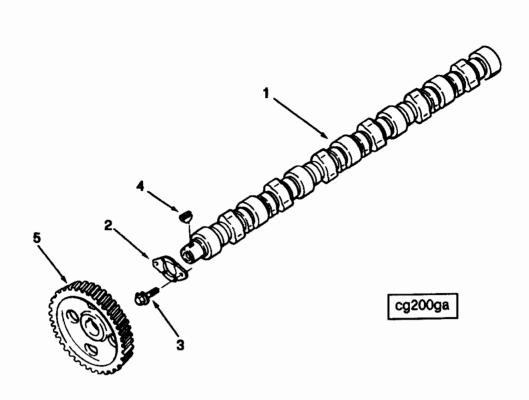


Page 66

Group No. 01.05

Ref No.	Part Number		I _ I	
		Part Name	Req	Remarks
123 456	3801542 (3044448) 3016652 3016650 3803350 3034770 3034769 3070381 3803465 (3064627) (3044448) 3047188 3016652 3803350 3070381 3034769 3034770	ENGINE PISTON KIT OPTION PP1429 OPTION PP1443 OPTION PP1444 Kit, Engine Piston Piston, Engine Ring, Retaining Pin, Piston Set, Piston Ring Ring, Oil Ring, Compression CYLINDER KIT Kit, Cylinder Liner, Cylinder Piston, Engine Seal, Rectangular Pin, Piston Ring, Retaining Set, Piston Ring Ring, Compression Ring, Compression Ring, Oil Piston	Req 6 1 2 1 1 1 1 6 1 1 1 2 1 1 1 1	CPL 1429, 1800 RPM governed speed CPL 1443, 1500 RPM governed speed CPL 1444, 1200 RPM governed speed Oil Ring 2nd Ring Top Ring

Page 67

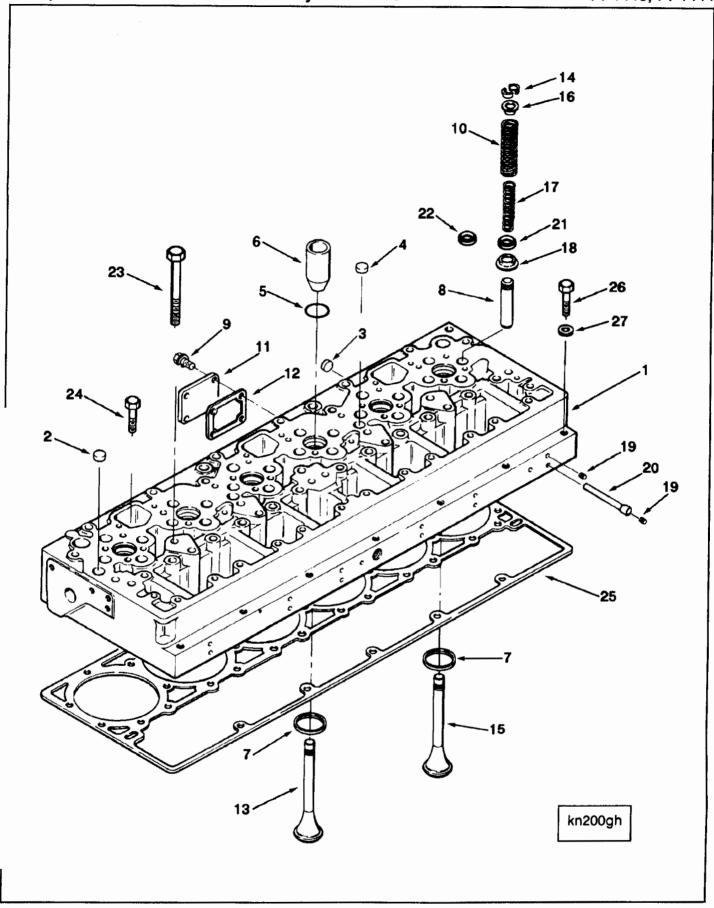


Ref No.	Part Number	Part Name	Req	Remarks
		CAMSHAFT OPTION PP1429 OPTION PP1443 OPTION PP1444		CPL 1429, 1800 RPM governed speed CPL 1443, 1500 RPM governed speed CPL 1444, 1200 RPM governed speed
2 3 3 3 4 3	3037523 3818273 3822067 3030894 3038989	Camshaft Support, Camshaft Thrust Screw, Captive Washer Cap Key, Offset Gear, Camshaft	1 1 2 1 1	M10 x 1.50 x 25

Page 68

Camshaft Keys

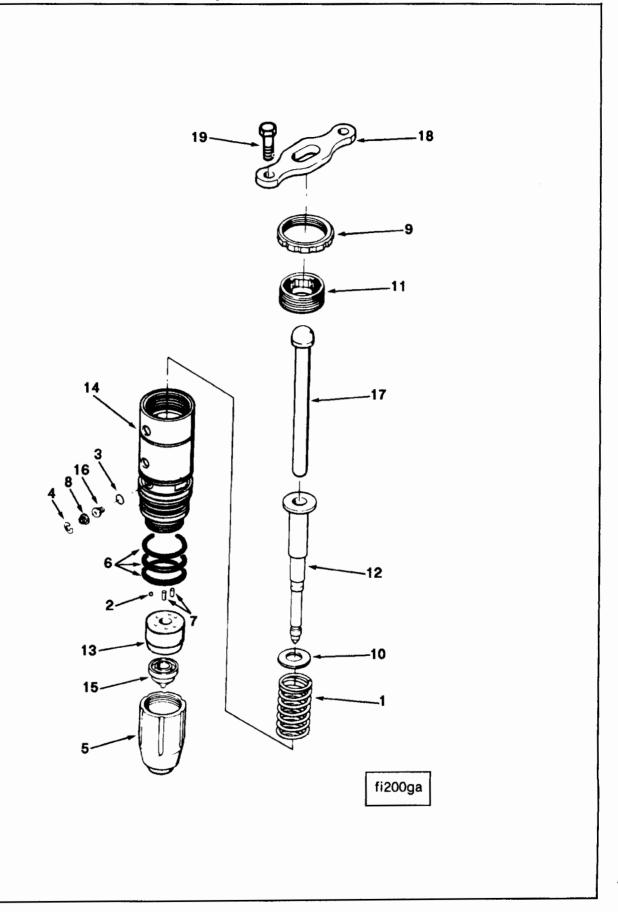
Ref No.	Part Number	Part Name	Req	Remarks
140.		CAMSHAFT KEYS		A
				Amount of Offset
1	3009953	Key, Camshaft		0.000 mm Amount of Offset.
l I	3009948	Key, Camshaft		0.220 mm Amount of Offset.
1 1	3009949	Key, Camshaft		0.435 mm Amount of Offset.
1 1	3009950	Key, Camshaft		0.655 mm Amount of Offset.
1 1	3009951	Key, Camshaft		0.875 mm Amount of Offset. 0.110 mm Amount of Offset.
1 1	3030893	Key, Camshaft Key, Camshaft	i i	0.330 mm Amount of Offset.
	3030894 3030895	Key, Camshaft		0.545 mm Amount of Offset.
1 !	3030896	Key, Camshaft		0.765 mm Amount of Offset.
1	3030897	Key, Camshaft		0.985 mm Amount of Offset.
1	3030898	Key, Camshaft		1.090 mm Amount of Offset.
	3819630	Key, Camshaft		0.275 mm Amount of Offset.
				Angle of Offset
	3009953	Key, Camshaft		0 deg. 00' Angle of Offset.
	3009948	Key, Camshaft		0 Deg. 30' Angle of Offset.
	3009949	Key, Camshaft		1 Deg. 00' Angle of Offset. 1 Deg. 30' Angle of Offset.
	3009950 3009951	Key, Camshaft Key, Camshaft		2 Deg. 00' Angle of Offset.
	3030893	Key, Camshaft		0 Deg. 15' Angle of Offset.
	3030894	Key, Camshaft		0 Deg. 45' Angle of Offset.
]	3030895	Key, Camshaft		1 Deg. 15' Angle of Offset.
	3030896	Key, Camshaft		1 Deg. 45' Angle of Offset.
	3030897	Key, Camshaft		2 Deg. 15' Angle of Offset.
	3030898	Key, Camshaft Key, Camshaft		2 Deg. 30' Angle of Offset. 0 Deg. 37' Angle of Offset.
	3819630	Ney, Camshait		O bog. or Angle or onset.
1				
			'	
				İ
			1	
			l .	
			1	
	,			



Page 70

Group No. 02.01

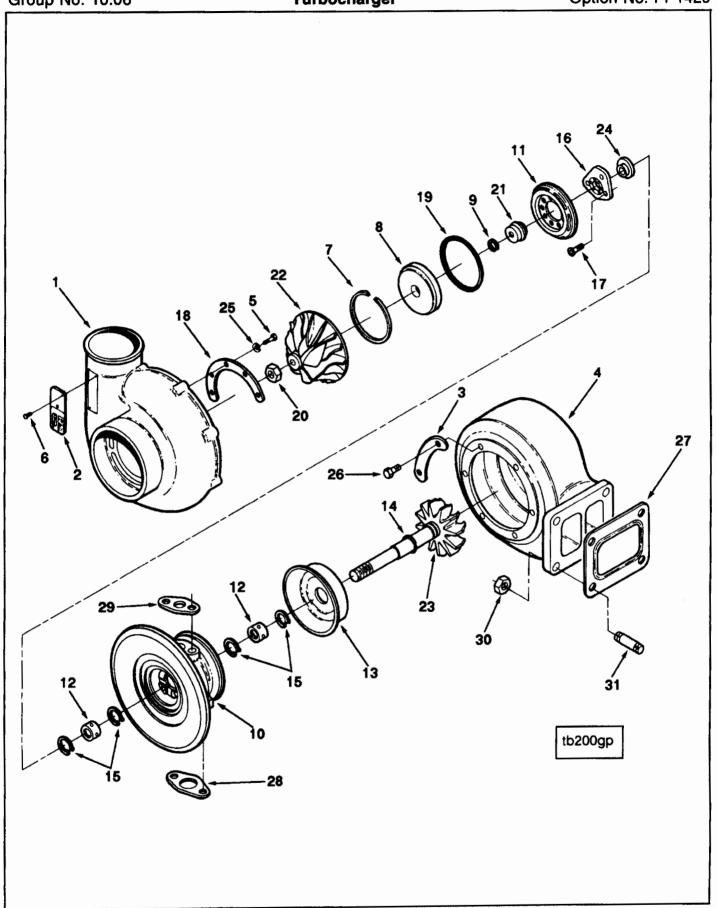
Grou	up No. 02.01	Cylinder Head		PP1443, PP1444	
Ref No.	Part Number	Part Name	Req	Remarks	
		CYLINDER HEAD			
Į		OPTION PP1429		CPL 1429, 1800 RPM governed speed	
		OPTION PP1443		CPL 1443, 1500 RPM governed speed	
		OPTION PP1444		CPL 1444, 1200 RPM governed speed	
	0000750	Head, Cylinder	1		
1	3 8 92752 (3055723)	Head, Cylinder	1		
2	3007632	Plug, Expansion	2		
3	206741 3007635	Plug, Expansion Plug, Expansion	8		
4 5	3007759	Seal, O Ring	6		
6	3011934	Sleeve, Injector	6		
7	3820700 3073512	Insert, Valve Guide, Valve Stem	24 24		
8 9	3818060	Screw, Captive Washer Cap	4	M10 x 1.50 x 25	
10	3033232	Spring, Valve	24	Intake and Exhaust	
11	3018037 3820872	Plate, Cover Gasket, Cover Plate			
12	3801356	Valve, Intake	12		
13	(3033234)	Valve, Intake	12		
14	3275354 3801357	Collet, Valve Valve, Exhaust	24 12		
15	(3818520)	Valve, Exhaust	12		
14	3275354	Collet, Valve	24		
16	3033231 3033233	Retainer, Valve Spring Spring, Valve	24 24	Intake and Exhaust	
17 18	3033230	Guide, Spring	24	Thursday Extracts	
19	3008465	Plug, Pipe	16		
20 21	3820749 3073509	Plug, Orifice Seal, Valve Stem	12	Intake	
22	3073510	Seal, Valve Stem	12	Exhaust	
		MISCELLANEOUS PARTS			
23	3045850	Screw, Hexagon Head Cap	29	M14 x 1.50 x 140	
24	3045849	Screw, Hexagon Head Cap	3	M14 x 1.50 x 75	
25	3883718	Gasket, Cylinder Head	1 7	M410 v 1 E0 v 75	
26 27	3028272 3882885	Screw, Twelve Point Cap Washer, Plain	7	M10 x 1.50 x 75	
-	3332333				
		VALVE STEM GUIDE			
	3074118	Guide, Valve Stem		.20 mm Oversize	
		OVERSIZE VALVE SEATS			
	3028071	Seat, Oversize Valve		.25 mm Oversize	
	3028072	Seat, Oversize Valve		.50 mm Oversize	
	3028073 3028074	Seat, Oversize Valve Seat, Oversize Valve		.75 mm Oversize 1.00 mm Oversize	
	302007 7				



Page 72

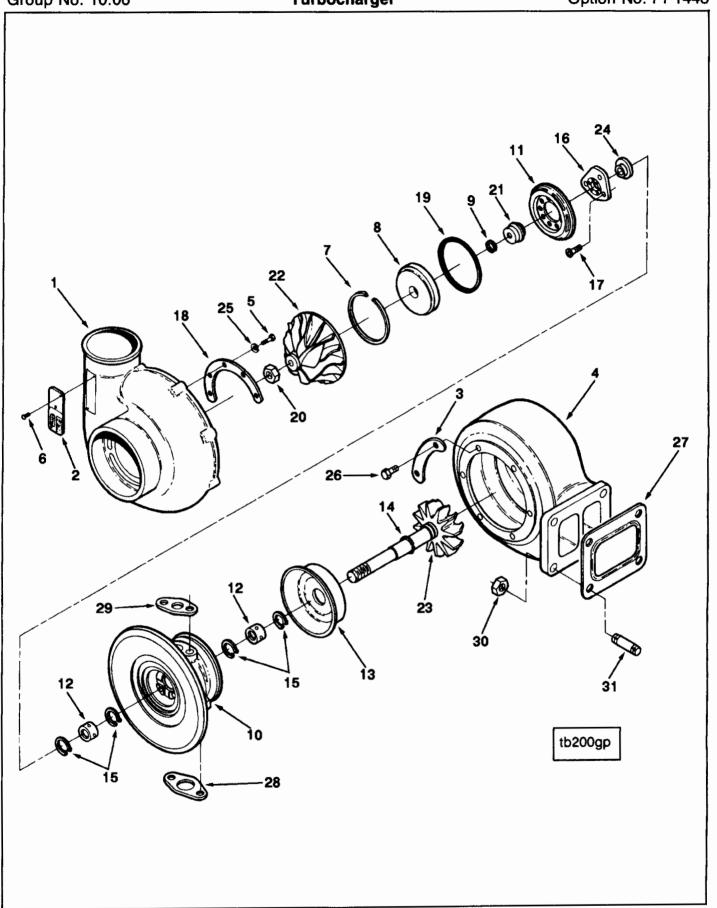
Group No. 06.01

Grou	up No. 06.01	injectors		PP 1443, PP 1444
Ref No.	Part Number	Part Name	Req	Remarks
1 2 3 4 5 6 7 8 9 10 11 12 13 14 15 16 17 18 19	3076736 3062104 167157 173086 174299 185138 193736 203426 3008706 3009362 3049995 3018772 3076738 (3049997) (3076737) 3028066 3073753 (3045047) 3028065 3028346 3028367	INJECTORS OPTION PP1429 OPTION PP1443 OPTION PP1444 Injector Spring, Compression Ball, Check Gasket, Injector Retainer, Screen Retainer, Injector Cup Seal, O Ring Pin, Roll Screen, Filter Nut, Lock Retainer, Injector Spring Screw, Injector Stop Barrel & Plunger Plunger, Injector Barrel, Injector Cup, Injector Cup, Injector Cup, Injector Screw, Hexagon Head Cap	6 1 1 1 1 1 1 1 1 1 6 6 12	CPL 1429, 1800 RPM governed speed CPL 1443, 1500 RPM governed speed CPL 1444, 1200 RPM governed speed M8 x 1.25 x 80
]				



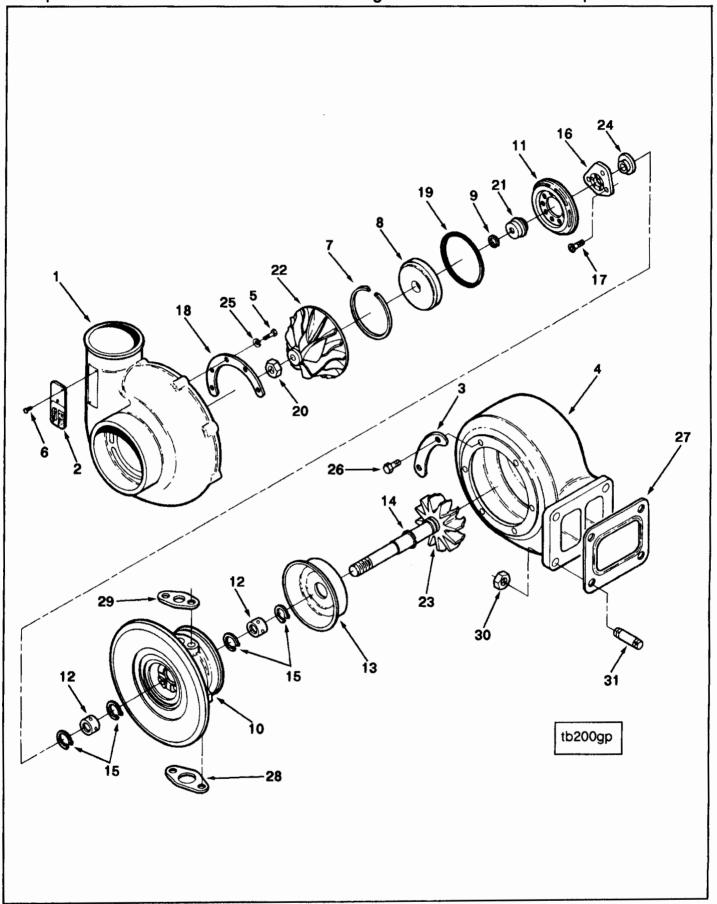
Page 74

Gro	up No. 10.06	Turbocharger		Option No. PP1429	
Ref No.	Part Number	Part Name	Req	Remarks	
1 2 3 4 5 6 7 8 9 10 11 12 13 14 15 16 17 18 19 20 21 22 23 24 25 26 27 28 29 30 31	3803024 (3525237) 3525002 3525562 3502017 3522952 3524262 3519163 3762449 3762564 3758848 3525199 3503668 3504413 3503348 3756754 3709753 3523613 3503347 3523227 3762915 3760250 3502231 3524996 3522773 3523542 3518004 3759917 3755843 3819378 3519762 3801888 3818824 3818824 3818823	TURBOCHARGER OPTION PP1429 Turbocharger Turbocharger Housing, Compressor Dataplate Plate, Clamping Housing, Turbine Screw, Hexagon Head Set Screw, Drive Ring, Retaining Plate, Oil Seal Seal, Split Ring Housing, Turbocharger Shield, Heat Seal, Split Ring Ring, Retaining Baffle, Oil Bearing, Turbocharger Shield, Heat Seal, Split Ring Ring, Retaining Bearing, Thrust Screw, Flat Head Cap Plate, Clamping Seal, O Ring Nut, Lock Slinger, Oil Impeller, Tur Compressor Shaft and Wheel Collar, Thrust Washer, Lock Screw, Hexagon Head Set Gasket, Turbocharger Gasket, Turbocharger Gasket, Turbocharger Gasket, Turbocharger Kit, Stud Nut, Hexagon Flange Stud	111131821111211413411111461114111	CPL 1429, 1800 RPM governed speed. 22 sq. cm. turbine casing H2D M6 x 1.0 x 12 M5 x .80 x 16	
7 9 12 14 15 16 17 19 25 26 27 28 29	3545653 3762449 3758848 3504413 3756754 3709753 3523613 3503347 3762915 3518004 3759917 3545576 3755843 3819378 3519762	TURBOCHARGER REPAIR KIT Kit, Turbocharger Repair Ring, Retaining Seal, Split Ring Bearing, Turbocharger Seal, Split Ring Ring, Retaining Bearing, Thrust Screw, Flat Head Cap Seal, O Ring Washer, Lock Screw, Hexagon Head Set Kit, Turbocharger Gasket Gasket, Turbocharger Gasket, Turbocharger Gasket, Turbocharger	1 1 1 2 1 4 1 3 1 8 6 1 1 1	M5 x .80 x 16 M8 x 1.25 x 12	



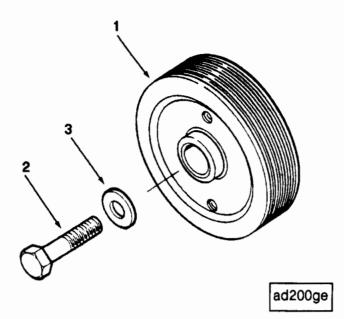
Page 76

Gro	up No. 10.06	0.06 Turbocharger		Option No. PP1443	
Ref No.	Part Number	Part Name	Req	Remarks	
1 2 3 4 5 6 7 8 9 10 11 12 13 14 15 16 17 18 19 20 21 22 23 24 25 26 27 28 29	3803018 (3525743) 3525002 3525562 3502017 3525055 3524262 3519163 3762449 3762564 3758848 3525199 3503668 3504413 3503348 3756754 3709753 3523613 3503347 3523227 3762915 3760250 3502231 3524996 3522773 3523542 3518004 3759917 3755843 3819378 3519762 3801888 3818824	TURBOCHARGER OPTION PP1443 Turbocharger Turbocharger Housing, Compressor Dataplate Plate, Clamping Housing, Turbine Screw, Hexagon Head Set Screw, Drive Ring, Retaining Plate, Oil Seal Seal, Split Ring Housing, Tur Bearing Baffle, Oil Bearing, Turbocharger Shield, Turbocharger Heat Seal, Split Ring Ring, Retaining Bearing, Tur Thrust Screw, Flat Head Cap Plate, Clamping Seal, O Ring Nut, Lock Slinger, Oil Impeller, Tur Compressor Shaft & Wheel Collar, Thrust Washer, Lock Screw, Hexagon Head Set Gasket, Turbocharger Gasket, Turbocharger Gasket, Turbocharger Gasket, Turbocharger Kit, Stud Nut, Hexagon Flange	1 1 1 3 1 8 2 1 1 1 1 1 2 1 1 4 1 3 4 1 1 1 1 1 1 4 6 1 1 1 4 1	CPL 1443, 1500 RPM governed speed. 19 sq. cm. turbine casing H2D M6 x 1.00 x 12 M5 x 0.08 x 16 M8 x 1.25 M6 M8 x 1.25 x 12	
30 31 7 9 12 14 15 16 17 19 25 26 27 28 29	3818823 3545653 3762449 3758848 3504413 3756754 3709753 3523613 3503347 3762915 3518004 3759917 3545576 3755843 3819378 3519762	Stud TURBOCHARGER REPAIR KIT Kit, Turbo Repair Ring, Retaining Seal, Split Ring Bearing, Turbocharger Seal, Split Ring Ring, Retaining Bearing, Tur Thrust Screw, Flat Head Cap Seal, O Ring Washer, Lock Screw, Hexagon Head Set Kit, Turbocharger Gasket Gasket, Turbocharger Gasket, Turbocharger Gasket, Turbocharger	1 1 1 2 1 4 1 3 1 8 6 1 1 1 1 1	M5 x 0.08 x 16 M6 M8 x 1.25 x 12	



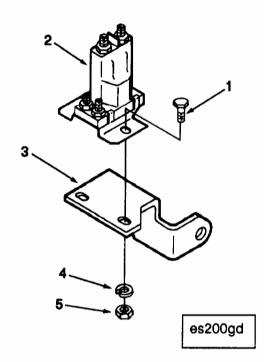
Page 78

Grou	up No. 10.06	Turbocharger		Option No. PP1444	
Ref No.	Part Number	Part Name	Req	Remarks	
1 2 3 4 5	3803019 (3525745) 3525002 3525562 3502017 3525054 3524262	TURBOCHARGER OPTION PP1444 Turbocharger Turbocharger Housing, Compressor Dataplate Plate, Clamping Housing, Turbine Screw, Hexagon Head Set Screw, Drive	1 1 1 3 1 8 2	CPL 1444, 1200 RPM governed speed. 19 sq. cm. turbine casing H2D M6 x 1.00 x 12	
6 7 8 9 10 11 12 13 14 15 16 17 18	3519163 3762449 3762564 3758848 3525199 3503668 3504413 3503348 3756754 3709753 3523613 3503347 3523227	Ring, Retaining Plate, Oil Seal Seal, Split Ring Housing, Tur Bearing Baffle, Oil Bearing, Turbocharger Shield, Turbocharger Heat Seal, Split Ring Ring, Retaining Bearing, Tur Thrust Screw, Flat Head Cap Plate, Clamping	1 1 1 1 2 1 1 4 1 3 4 1	M5 x 0.08 x 16	
19 20 21 22 23 24 25 26 27 28 29 30 31	3762915 3760250 3502231 3524996 3522232 3523542 3518004 3759917 3755843 3819378 3519762 3801888 3818824 3818823	Seal, O Ring Nut, Lock Slinger, Oil Impeller Shaft & Wheel Collar, Thrust Washer, Lock Screw, Hexagon Head Set Gasket, Turbocharger Gasket, Turbocharger Gasket, Turbocharger Kit, Stud Nut, Hexagon Flange Stud	1 1 1 1 4 6 1 1 1 4 1 1 1	M6 M8 x 1.25 x 12 M10 x 1.50	
7 9 12 14 15 16 17 19 25 26 27 28 29	3758848 3504413 3756754 3709753 3523613 3503347 3762915 3518004 3759917 3545576 3755843 3819378	TURBOCHARGER REPAIR KIT Kit, Turbo Repair Ring, Retaining Seal, Split Ring Bearing, Turbocharger Seal, Split Ring Ring, Retaining Bearing, Tur Thrust Screw, Flat Head Cap Seal, O Ring Washer, Lock Screw, Hexagon Head Set Kit, Turbocharger Gasket Gasket, Turbocharger Gasket, Turbocharger Gasket, Turbocharger	1 1 1 2 1 4 1 3 1 8 6 1 1 1 1 1	M5 x 0.08 x 16 M6 M8 x 1.25 x 12	



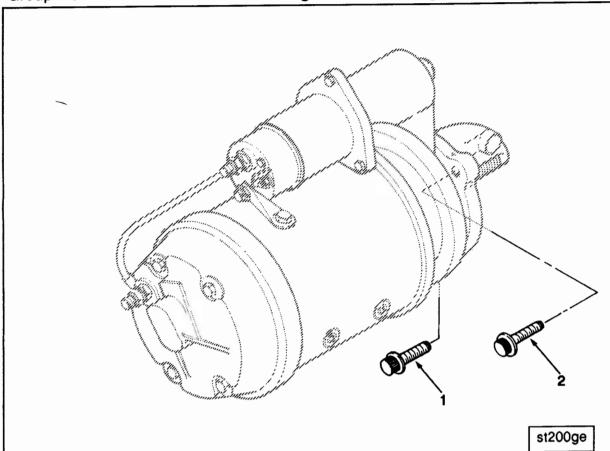
Ref No.	Part Number	Part Name	Req	Remarks
		ACCESSORY DRIVE PULLEY		
		OPTION PU2001		Accessory drive pulley located on front of right side of engine facing flywheel (exhaust side) to turn alternator with 5 rib "K" section belt. Pulley is 5.5 inch diameter (140 mm) and turns 1.90 times engine speed in same direction as crankshaft.
1 2	3883324 3018671	Pulley, Accessory Drive Screw, Hexagon Head Cap	1	M12 x 1.75 x 40
3	3041247	Washer, Plain		W12 X 1.73 X 40
	ļ			
ĺ				
1				
1				

Page 80



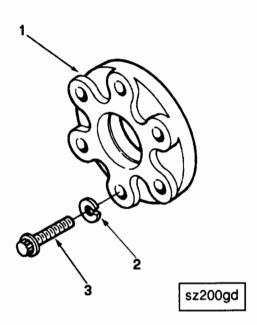
Ref No.	Part Number	Part Name	Req	Remarks
		MAGNETIC SWITCH OPTION SB8011		24 volt magnetic switch.
1 2 3 4 5	S-118-A 3916302 3062484 S-600 S-258	Screw, Hexagon Head Cap Switch, Magnetic Bracket, Magnetic Switch Washer, Lock Nut, Heavy Hexagon Jam	2 1 1 2 2	1/4 - 20 x 5/8 inch 1/4 inch

Page 81



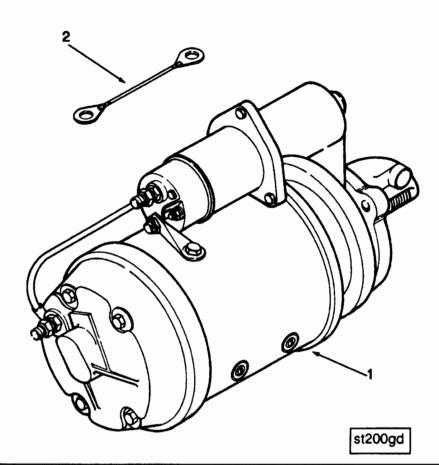
Ref No.	Part Number	Part Name	Req	Remarks
		STARTING MOTOR MOUNTING OPTION SM2010		Starter mounting to dry type flywheel housing. Use with magnetic switch mounted to starter mounting flange.
1 2	153581 3820336	Screw, Twelve Point Cap Screw, Twelve Point Cap	1 2	mounting flange.

Page 82



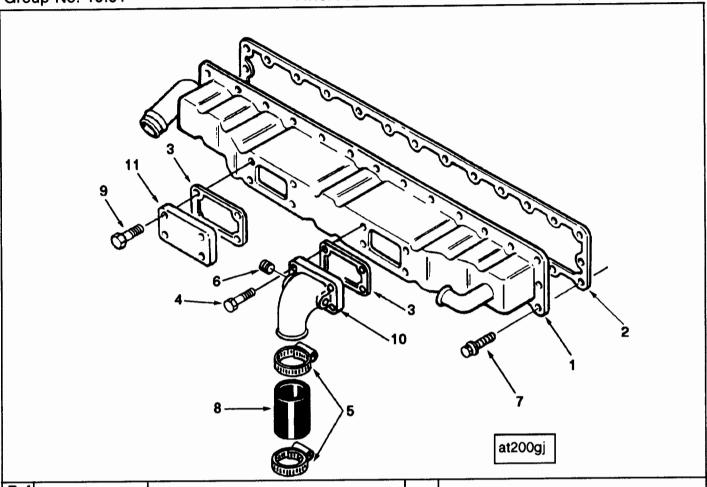
Ref No.	Part Number	Part Name	Req	Remarks
		FAN PILOT SPACER OPTION SP8240		1.50 inch fan spacer with 2 inch pilot.
1 2 3	67012-1 S-604 205278	Spacer, Fan Washer, Lock Screw, Twelve Point Cap	2 6 6	3/8 inch

Page 83



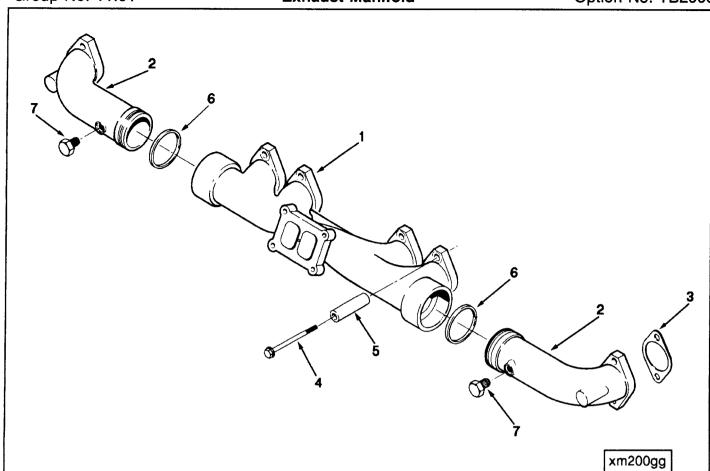
Ref No.	Part Number	Part Name	Req	Remarks
		STARTING MOTOR OPTION ST8143		24 volt Delco Remey type 42 MT400 insulated
1 2	3021036 3018924	Motor, Starting Wire, Ground	1 1	electric starter with ground strap.

Page 84



Ref No.	Part Number	Part Name	Req	Remarks
Ref No.	3801801 (3821695) 3818843 3818844 3820317 3892347 3031511 3819521 3025152 3820316 3821647 3028384	AFTERCOOLER OPTION TB2006 Aftercooler Aftercooler Gasket, Int Manifold Cover Gasket, Connection Screw, Hexagon Head Cap Clamp, T Bolt Plug, Pipe Screw, Hex Flange Head Cap Hose, Plain Screw, Hexagon Head Cap Connection, Air Intake Plate, Cover	1 1 1 2 4 2 2 22 1 4 1 1 1	Remarks Front out exhaust. Aftercooled. 1/8 NPT M10 x 1.50 x 20 M8 x 1.25 x 16

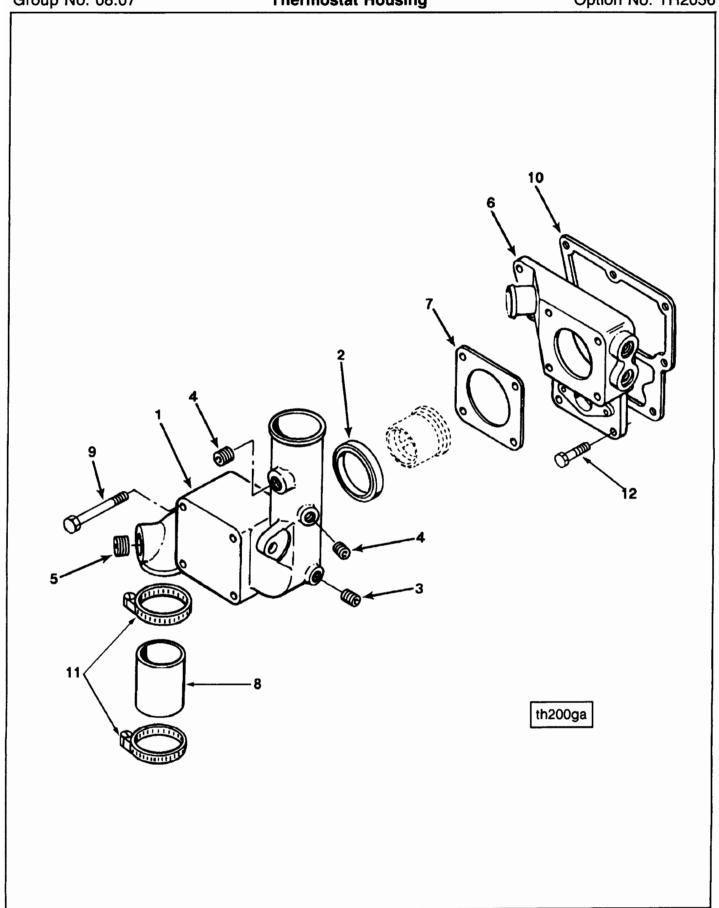
Page 85



Ref No.	Part Number	Part Name	Req	Remarks
		EXHAUST MANIFOLD OPTION TB2006		Turbocharger location low on right side of engine. Front out exhaust. Aftercooled. For use when the front lifting bracket is mounted on the aftercooler.
1 2 3 4 5 6 7	3818128 3883409 3819760 3818121 3818124 3883407 69901	Manifold, Exhaust Manifold, Exhaust Gasket, Exhaust Manifold Screw, Hex Flange Head Cap Spacer, Mounting Seal, Exhaust Manifold Plug, Pipe	1 2 6 12 12 2 2	Center Front and Rear M10 x 1.50 x 100 1/8 NPT

Page 86

NOTES

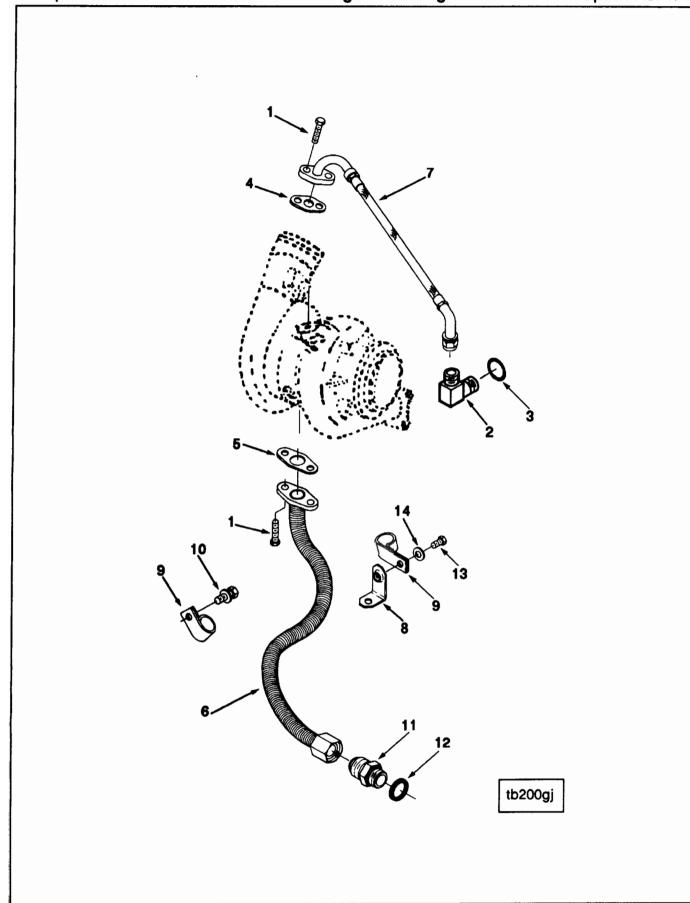


Page 88

roup No. 08.07 Thermostat Housing Option No. TH2056

Gro	up No. 08.07	7 Thermostat Housing		Option No. 1H2U56	
Ref No.	Part Number	Part Name	Req	Remarks	
1 2 3 4 5 6 7 8 9 10 11 12	3818418 (3034860) 186780 3008465 3008469 3073779 3818841 3820667 3022502 3027436 3008690 3335045	Housing, Thermostat Housing, Thermostat Seal, Thermostat Plug, Pipe Plug, Pipe Plug, Pipe Support, Thm Housing Gasket, Thermostat Housing Hose, Plain Screw, Hexagon Head Cap Gasket, Support Clamp, Hose Screw, Hexagon Head Cap	1 1 1 1 2 1 1 1 1 4 1 2 4	Thermostat housing with cast- on 2.25 inch diameter water outlet connection pointing up. 1/8 NPT 1/2 NPT 3/4 NPT M10 x 1.50 x 145 M10 x 1.50 x 35	

Page 89

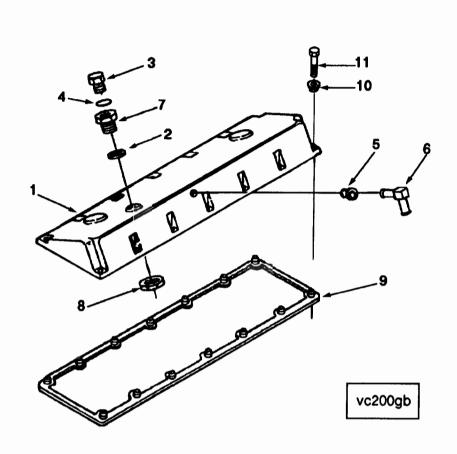


Page 90

Turbocharger Plumbing

Grou	ıp No. 10.06.2	Turbocharger Plumbing		Option No. 1P2729
Ref No.	Part Number	Part Name	Req	Remarks
1 2 3	3025802 3037535 3037537	TURBOCHARGER PLUMBING OPTION TP2729 Screw, Hexagon Head Cap Elbow, Male Union Seal, O Ring Gasket, Turbocharger	4 1 1 1	Turbocharger plumbing for engine with turbocharger mounted low on center of engine with front out exhaust. For use with combination oil filter head. M8 x 1.25 x 20
4 5 6 7 8 9 10 11 12 13	3819900 3819378 3882443 3820835 3820047 3892099 3818060 3819720 3046943 S-171-A 3009329	Gasket, Turbocharger Tube, Turbo Oil Drain Hose, Flexible Brace, Tube Clip Screw, Captive Washer Cap Union, Male Seal, O Ring Screw, Hexagon Head Cap Washer, Plain	1 1 1 2 1 1 1 1 1	
14	30030£3			

Page 91



Ref No.	Part Number	Part Name	Req	Remarks
1 2 3 4 5 6 7 8 9 10	3818924 (3045094) 3035228 3065093 (3065092) 3037537 3042401 3047134 3818150 3818151 3034855 3883223	VALVE COVER OPTION VC2030 Cover, Rocker Lever Cover, Rocker Lever Seal, O Ring Plug, Threaded Plug, Threaded Seal, O Ring Seal, Grommet Tube, Breather Adapter, Plain Nut, Regular Hexagon Jam Gasket, Rocker Lever Cover Isolator, Noise	1 1 1 1 1 1 1 1 1 1 1 1 1 1 1 1 1 1 1	Remarks Internal Breather Valve Cover. No provisions for oil fill.
11	3335042	Screw, Hexagon Head Cap	14	M8 x 1.25 x 40

Page 92

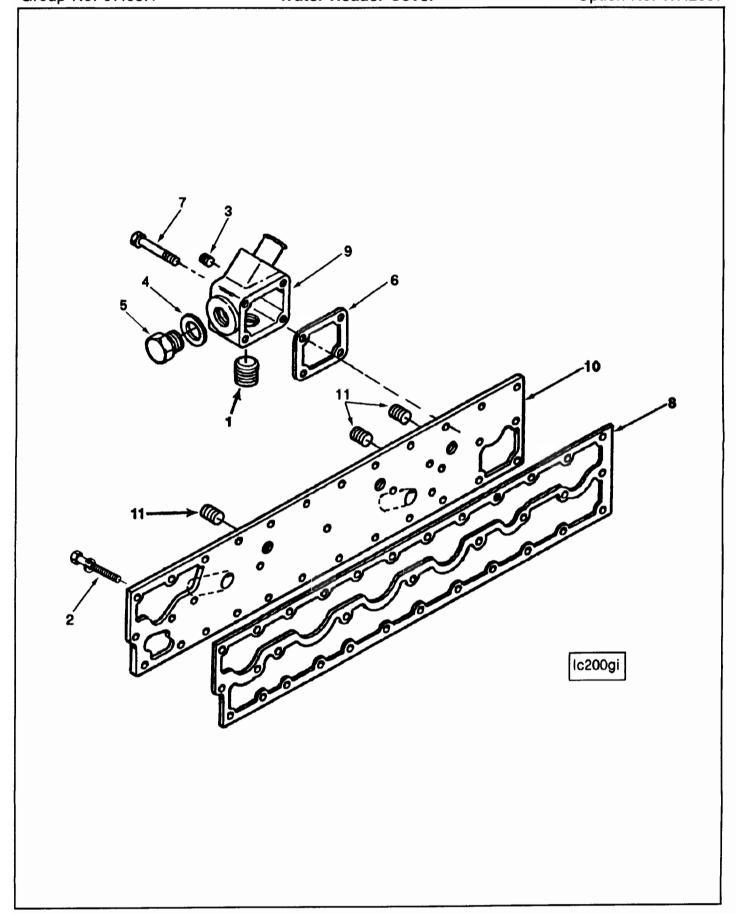
NOTES

Page 94

Corrosion Resistor

Group No. 08.	.08 Corrosion	Hesistor	Option No. WF2017
Ref No. Part Nur	mber Part Name	Req	Remarks
3819767 1 (3818935) 2 3818885 3 205363 4 206963 5 3818849 6 3042327 7 3202049 8 3819751 9 3017499 10 3315118 11 3821846 12 3009330	Part Name CORROSION RESISTO OPTION WF2017 Head, Corrosion Resistor	Req	Remarks Single spin-on corrosion resistor mounted vertically adjacent to the oil cooler on the right side of engine at the rear. For use with cooling systems with capacities from 32 to 60 quarts. 1/4 inch M6 x 1.00 x 12 M10 x 1.50 x 65 M10 x 1.50 x 35

Page 95

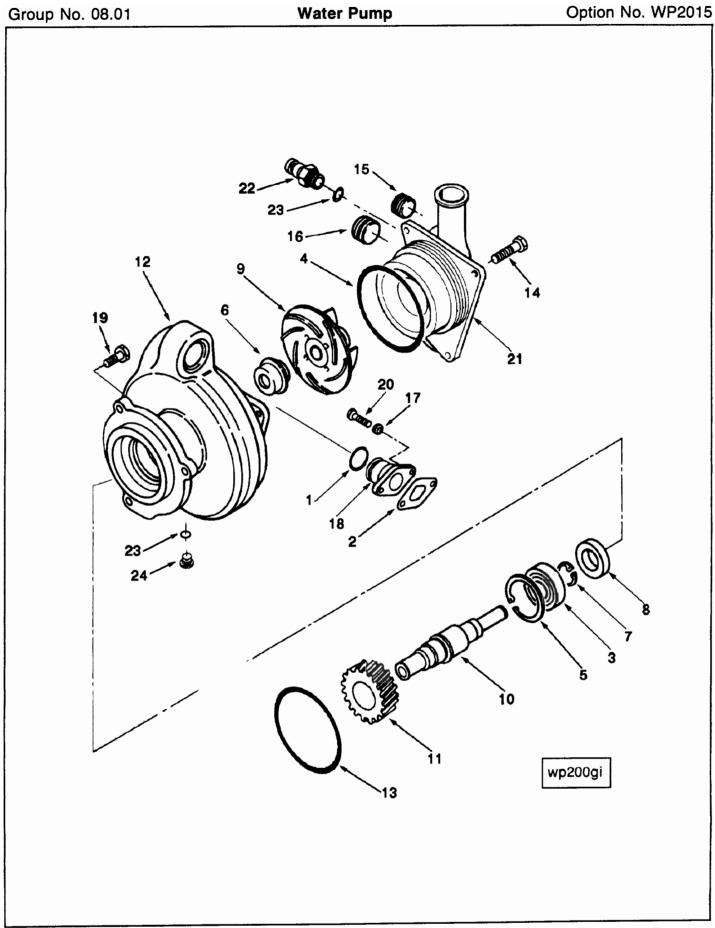


Page 96

Water Header Cover

				Option 110: 1112007
Ref No.	Part Number	Part Name	Req	Remarks
		WATER HEADER COVER OPTION WH2007		Oil cooler water plumbing. For aftercooled engine. Use with engine mounted corrosion resistor. Use with standard turbo location. Also used with air intake header (AH Option). Not used with rear turbo location. Not used with rear PTO.
1 2 3 4 5 6 7	3008470 3818060 3013786 3026156 3026195 3027445 3027472	Plug, Pipe Screw, Captive Washer Cap Plug, Pipe Washer, Plain Plug, Threaded Gasket, Heater Housing Screw, Hexagon Head Cap	1 18 1 1 1	1 NPT M10 x 1.50 x 25 3/8 NPT M38 M10 x 1.50 x 90
8 9 10 11	3883363 3821853 3819627 (3819491) 3008468	Gasket, Water Header Cover Housing, Engine Heater Plate, Water Header Tla Cover, Water Header Plug, Pipe	1 1 1 3	1/2 NPT

Page 97



Page 98

Ref	ap (10. 00.0)			
No.	Part Number	Part Name	Req	Remarks
		WATER PUMP OPTION WP2015		Single loop water pump. For use with the low noise front end and with Compuchek. This option includes water pump with 3 hole bolt mounting flange.
1 2 3 4 5 6 7 8 9 10 11 12 13 14 15 16 17 18 19 20 21 22 23 24 23	3803403 3892095 3027924 S-16002 3820791 160586 3033677 112302 3019600 3035679 3819632 3038991 3882615 3882774 3335044 3008468 3008470 3009329 3821718 3034836 3820831 3052826 3042619 3037537 3037536 (3040813) 3037537	Pump, Water Seal, O Ring Gasket, Connection Bearing, Ball Seal, O Ring Ring, Retaining Seal, Water Pump Ring, Retaining Seal, Oil Impeller, Water Pump Shaft, Water Pump Gear, Water Pump Body, Water Pump Sody, Water Pump Seal, O Ring Screw, Hexagon Head Cap Plug, Pipe Plug, Pipe Washer, Plain Connection, Water Transfer Screw, Hexagon Head Cap Screw, Twelve Point Cap Cover, Water Pump Nipple, Coupling Seal, O Ring Plug, Threaded Plug, Threaded Plug, Threaded Seal, O Ring	1 1 1 1 1 1 1 1 1 1 1 1 1 1 1 1 1 1 1 1	M10 x 1.50 x 25 1/2 inch 1 inch M10 x 1.50 x 30 M8 x 1.25 x 25
3 4 5 6 7 8 9 13	3803261 S-16002 3820791 160586 3033677 112302 3019600 3035679 3882774	WATER PUMP REPAIR KIT Kit, Water Pump Repair Bearing, Ball Seal, O Ring Ring, Retaining Seal, Water Pump Ring, Retaining Seal, Oil Impeller, Water Pump Seal, O Ring	1 1 1 1 1 1 1 1 1	

Page 99



xs200ga

Ref No.	Part Number	Part Name	Req	Remarks
		EXHAUST OUTLET CONNECTION		
		OPTION XS8119		90 degree turbocharger exhaust elbow for adapting to 4 inch diameter clamp.
1 2	202571 115774	Connection, Exhaust Outlet Clamp, V Band	1 1	

Page 100

Upper Engine Gasket Set

	roup No. 17.01 Upper Engine Gasket Set				
Ref No.	Part Number	Part Name	Req	Remarks	
	3803463 S-684 3819871 3818843 3819760 3818844 3892667 3883718 3820872 3755843 3819378 3882885	GASKET SETS UPPER ENGINE GASKET Set, Upper Engine Gasket Washer, Plain Seal, O Ring Gasket, Int Manifold Cover Gasket, Exhaust Manifold Gasket, Connection Gasket, Rkr Lever Housing Gasket, Cylinder Head Gasket, Cover Plate Gasket, Turbocharger Gasket, Turbocharger Gasket, Turbocharger Gasket, Turbocharger Washer, Plain	8116211121117		

Page 101

Lower Engine Gasket Set

Ref No.	Part Number	Part Name GASKET SETS LOWER ENGINE GASKET SET	Rec	Remarks
		LOWER ENGINE GASKET SET		
		Set, Lower Engine Gasket		
	67946	Washer, Plain	1 1	
- 1	103426	Gasket, Air Compressor	1 1	
	186780	Seal, Thermostat	l i	
	145527	Seal, O Ring	2	
	163654	Seal, O Ring	2	
	3892095	Seal, O Ring	1	
	3818841	Gasket, Thermostat Housing	1	
	3883472	Gasket, Hand Hole	3	
	3025296	Gasket, Cover Plate	1 1	
	3820922	Gasket, Air Compressor	1	
	3882733 3027436	Gasket, Oil Pan Gasket, Support	1	
	3027445	Gasket, Heater Housing	Ιi	İ
	3027924	Gasket, Connection	Ιi	1
	3028295	Seal, Rectangular Ring	2	
	3031007	Gasket, Starter	1	
	3883390	Gasket, Acc. Drive Support	1	
	3819751	Seal, O Ring	2	
	3883363	Gasket, Water Header Cover	1	
	3032787	Seal, O Ring	2	
	3819871	Seal, O Ring	1 1	
	3818885	Seal, O Ring Seal, O Ring	1 1	
	3820791 3033247	Seal, O Ring Seal, O Ring	1 1	
	3033248	Seal, O Ring	Ιi	
	3892625	Gasket, Oil Connection	2	
	3201386	Gasket, Connection	1	
	3803488	Kit, Oil Seal	1	
	(3892794)	Seal, Oil	1	
	(3892083)	Gasket, Carrier	1 1	
	(3892085)	Ring, Clamping	1 1	1
	3803489	Kit, Oil Seal Seal, Oil	1 1	}
	(3892795) (3892081)	Gasket, Carrier	li	
- 1	(3892086)	Ring, Clamping	li	
	3803487	Kit, Oil Seal	1 1	
	(3892796)	Seal, Oil	1	
	(3892082)	Gasket, Carrier	1	
- 1	(3892084)	Ring, Clamping	1	
	3069103	Gasket, Fuel Pump	1	
	3820945	Seal, Rectangular Ring	1 1	
	3820946	Seal, Rectangular Ring Seal, Rectangular Strip	1 1	
	3882684 3882685	Seal, Rectangular Strip	1 1	
	3042401	Seal, Grommet	1 1	
	3883150	Seal, O Ring	1	
	3882774	Seal, O Ring	1	
	3883042	Seal, O Ring	1 1	
	3008400	Gasket, Hydraulic Pump	1	
	3025130	Gasket, Lub Oil Pump Cover	1 1	
	3201659	Seal, Rectangular Ring Seal, Rectangular Ring	1 1	
	3820030 3820629	Gasket, Filter Head		
	3883510	Seal, Rectangular Ring		
	3000010	,gag		

Page 102

Repair Kits

	oup No. 17.01 nepair Nis			
Ref No.	Part Number	Part Name	Req	Remarks
		REPAIR KITS		
	:	CYLINDER KIT		
	3803465	Kit, Cylinder	6	
	3803297	CYLINDER LINER KIT Kit, Cylinder Liner	6	
:	3801542	ENGINE PISTON KIT Kit, Engine Piston	6	
	3545653 3545576	TURBOCHARGER REPAIR KIT Kit, Turbocharger Repair Kit, Turbocharger Gasket	1 1	H2D
	3803261	WATER PUMP REPAIR KIT Kit, Water Pump Repair	1	
	3010242	FUEL PUMP GASKET SET Set, Fuel Pump Gasket	1	Automotive PT Type G With AFC/AFC-VS
	3803463	UPPER ENGINE GASKET SET Set, Upper Engine Gasket	1	
	3803453	LOWER ENGINE GASKET SET Set, Lower Engine Gasket	1	
	<u> </u>			

Page 103

Repair Kits

Ref	Part Number	Part Name	Req	Remarks
No.	. a.t itamber			
		REPAIR KITS		
		MAIN BEARING SETS		
	3801150	Set, Main Bearing	1	Standard
	3801151	Set, Main Bearing Set, Main Bearing	1 1	.010 inch Oversize .020 inch Oversize
	3801152 3801153	Set, Main Bearing Set, Main Bearing	1	.030 inch Oversize
	3801154	Set, Main Bearing	1	.040 inch Oversize
		OVERSIZE THRUST BEARING	4	.010 inch Oversize
	3050589	Bearing, Thrust	4	.010 IIICH OVEISIZE
		CONNECTING ROD BEARINGS	40	Chandard
	3016760	Bearing, Connecting Rod Bearing, Connecting Rod	12 12	Standard 0.25 mm Oversize
	3016761 3016762	Bearing, Connecting Rod	12	0.50 mm Oversize
	3016763	Bearing, Connecting Rod	12	0.75 mm Oversize
	3016764	Bearing, Connecting Rod	12	1.00 mm Oversize
		OVERSIZE VALVE STEM GUIDE		
	3074118	Guide, Valve Stem		.20 mm Oversize
		OVERSIZE VALVE SEATS		
	3028071	Seat, Oversize Valve		.25 mm Oversize .50 mm Oversize
	3028072	Seat, Oversize Valve Seat, Oversize Valve		.75 mm Oversize
	3028073 3028074	Seat, Oversize Valve Seat, Oversize Valve		1.00 mm Oversize
	0020074	- Coat, 61010.20 14.110		
	:			
1 1			1	

Page 104

Option Index

Outline No.	Description	Page No
Option No.	Description Accessory Drive Pulley	
AD2023		
	Dataplate	
AP2703	Dataplate	3
BP2716	Rocker Lever & Housing	5
	Cam Follower	
BP2859	Front Gear Cover	
BP2902		
	Cylinder Block	
	- 1	
	Gear Housing	19
	Idler Gears	17
	Main Bearings	15
BR2019	Breather Plumbing	20
DA2027		
DF2025	· _	
DP2014		
EC8095	_ ,	
EE8080		
EH2001		
EM2022	•	
EO2701		
	Fan Drive	
	Fuel Filter	
FH2147	,	
FN3210	•	
FP2076		
FP2841		
	Fuel Pump	
	Fuel Pump Damper	
	Fuel Pump Front Cover	
	Fuel Pump Housing	41
FT20006	Fuel Tubing	49
FV8012	Fuel Valve	51
FW2102	Flywheel And Ring Gear	52
LA2037	Lifting Bracket	53
LC2705	Lubricating Oil Cooler	
LF2018	Lubricating Oil Filter	
LP2001	Lubricating Oil Pump	
OB2277	Dipstick and Oil Filler	
OP2056	Oil Pan	
OP2708	Oil Pan Plumbing	
PP1429	Camshaft	
	Connecting Rod	
	Cylinder Head	
	•	
	Engine Piston Kit	
	Injectors	
DD1440	Turbocharger	
PP1443	Camshaft	
	Connecting Rod	
	Cylinder Head	
	Engine Piston Kit	
	Injectors	
	Turbocharger	77

Option No.	Description	Page No.
PP1444	Camshaft	68
	Connecting Rod	65
	Cylinder Head	71
	Engine Piston Kit	67
	Injectors	73
	Turbocharger	79
PU2001	Accessory Drive Pulley	80
SB8011	Magnetic Switch	81
SM2010	Starting Motor Mounting	82
SP8240	Fan Pilot Spacer	83
ST8143	Starting Motor	84
TB2006	Aftercooler	85
	Exhaust Manifold	86
TH2056	Thermostat Housing	89
	Turbocharger Plumbing	
VC2030	Valve Cover	92
WF2017	Corrosion Resistor	95
WH2007	Water Header Cover	97
	Water Pump	
XS8119	Exhaust Outlet Connection	100

	INDEX						
Part No.	Description	Page No.	Part No.	Description	Page No.		
AR-41010	Assembly, Throttle Shaft	41	129859	Elbow, Male Union	32		
S-110	Screw, Hexagon Head Cap	43	129886	Body, Shutoff Valve	51		
S-118-A	Screw, Hexagon Head Cap	81	129888	Seal, Rectangular Ring	51		
S-120	Screw, Hexagon Head Cap	27	133538	Screw, Socket Head Cap	45		
S-167-A	Screw, Hexagon Head Cap	37	139988	Seal, Rectangular Ring	45		
S-171-A	Screw, Hexagon Head Cap	91	140417	Plunger, Idle	41		
S-174-C	Screw, Socket Head Cap	45	142207	Dowel, Pin	11		
S-189-C	Screw, Socket Head Cap	51	143854	Spring, Compression	41		
S-212	Nut, Regular Hexagon	5	144044	Hose, Plain	20		
S-258 S-270	Nut, Heavy Hexagon Jam	81	144178	Plunger, Gov.Wgt. Assist	41		
S-300	Nut, Regular Hexagon Key, Plain Woodruff	41 13	144179 145527	Shim	41 102		
S-600	Washer, Lock	81	146160	Seal, O Ring Washer, Plain	43		
S-604	Washer, Lock	83	146483	Screen, Filter	41		
S-607	Washer, Lock	43	148555	Dowel, Pin	11		
S-684	Washer, Plain	101	151900	Seal, Rectangular Ring	45		
S-908	Plug, Pipe	33	153338	Cover, Plate	45		
S-2286	Screw, Drive	41	153346	Screw, Socket Head Cap	45		
S-3193	Pin, Groove	24	153581	Screw, Twelve Point Cap	82		
S-16002	Bearing, Ball	99	154087	Seal, Rectangular Ring	51		
S-16052	Bearing, Ball	43	154088	Seal, Rectangular Ring	41		
S-16240	Ring, Retaining	41	157088	Cap, Fuel Pump Filter	41		
4851 64816-A	Gear, Flywheel Ring Dowel, Pin	52 44	160514	Washer, Plain	45		
67012-1	Spacer, Fan	83	160586 163654	Ring, Retaining	99		
67684	Washer, Plain	51	163759	Seal, O Ring Connector, Tube	102 61		
67946	Washer, Plain	64, 102	163944	Bushing	43		
69901	Plug, Pipe	86	163945	Ring, Retaining	41		
70111	Screw, Hexagon Head Cap	27	165658	Tube, Oil Gauge	61		
70550	Dowel, Pin	11	167157	Ball, Check	73		
70690	Driver, Governor Plunger	41	168306	Screw, Slotted Set	5		
70700	Spring, Compression	41	170664	Washer, Plain	24		
70704	Washer, Plain	44, 45	173086	Gasket, Injector	73		
70705	Gasket, Spring Pack Flange	41	174299	Retainer, Screen	73		
70713 70715	Retainer, Spring	41	175864	Shaft, Fuel Pump	44		
70716	Washer, Plain Screw, Knurled	41 41	179063 179068	Plug, Retainer	11		
70717	Shim	41	181466	Shim Washer, Lock	41 44, 45, 51		
70717-A	Shim	41	182459	Gasket, Water Header	44, 45, 51		
70717-B	Shim	41	102 100	Cover	33		
70790	Screw, Socket Head Cap	44	185138	Retainer, Injector Cup	73		
70897	Nut, Lock	27	186780	Seal, Thermostat	89, 102		
100099	Seal, Rectangular Ring	45	189800	Shim	41		
100193	Bushing, Tach Drive	41	190876	Seal, O Ring	51		
100215	Shaft, Fuel Pump Drive	44	193736	Seal, O Ring	73		
100478	Seal, O Ring	41	195265	Plug, Pipe	41		
101322 101841	Cap, Filler Shim	61 41	196057 200685	Disc, Valve	51		
101842	Shim	41	201737	Plate, Cover Thermostat	33 25		
101843	Shim	41	202571	Connection, Exhaust Outlet	100		
103089	Washer, Plain	43	202897	Diaphragm, Damper	45		
103426	Gasket, Air Compressor	102	203310	Washer, Plain	27		
107460	Clip	20	203426	Pin, Roll	73		
107695	Pin, Roll	31	203862	Tee, Male Branch	49		
110058	Nut, Fuel Pump Adjusting	41	204048	Plate, Cover	23		
110855	Gasket, Fuel Pump	44	205278	Screw, Twelve Point Cap	83		
112302	Ring, Retaining	99	205363	Washer, Spring	95		
115774 118226	Clamp, V Band Screw, Socket Head Cap	100	205451	Head, Fuel Filter	45		
118227	Dowel, Ring	43 41	206741 206963	Plug, Expansion	71 05		
119363	Gear, Fuel Pumping	41	208983	Adapter, Filter Head Rivet	95		
127316	Washer, Plain	33	212601	Shaft, Fuel Pump	5 43		
129510	Screw, Hexagon Head Cap	24	212604	Ring, Retaining	43		
129768	Spring, Valve	51	212605	Gear, Fuel Pump	43		
129826	Body, Shutoff Valve	51	212613	Hub, Jaw Coupling	43		
129838	Knob	51	212639	Adapter, Spline	43		
129839	Shield, Shutoff Valve	51	212668	Key	43		

Page B-1

INDEX					
Part No.	Description	Page No.	Part No.	Description	Page No.
213079	Seal, Rectangular Ring	45	3016783	Bearing, Main	15
213272	Pickup, Magnetic	29	3016784	Bearing, Main	15
213273	Harness, Wiring	29	3017051	Screw, Captive Washer Cap	41, 43, 45
213768	Seal, O Ring	41	3017052	Screw, Captive Washer Cap	43, 46
213769	Plug, Ball	41	3017499	Screw, Hexagon Head Cap	95
214139	Ball, Plug AFC	41	3017506	Screw, Hexagon Head Cap	27
217008	Spacer, Bearing	31	3018006	Screw, Hexagon Head Cap	33
217011	Spacer, Bearing	31	3018037	Plate, Cover	71
409065	Washer, Lock	33	3018453	Valve, Shutoff	51
3000175	Hub, Jaw Coupling	24	3018671	Screw, Hexagon Head Cap	80
3000266	Shaft, Shutoff Valve	51	3018767	Spring, Compression	41
3000446	Cover, Fuel Control	41	3018772	Screw, Injector Stop	73
3001280	Ring, Retaining	31	3018924	Wire, Ground	84
3001281	Bearing, Roller	31	3019600	Seal, Oil	99
3003163	Washer, Plain	31, 37	3019616	Gear and Shaft	44
3006175	Screw, Fuel Pump Adjusting	41	3019630	Plug, Drive	5, 7
3006343	Stop, Throttle Lever	41	3019631	Washer, Plain	11
3006344	Screw, Set Hex Flat S'k't	41	3019733	Bushing	5
3007024	Clamp, Tube	49	3020092	Screw, Hexagon Head Cap	5
3007632	Plug, Expansion	11, 71	3020850	Connector, Female	41
3007635	Plug, Expansion	11, 71	3021036	Motor, Starting	84
3007759	Seal, O Ring	71	3022148	Screw, Hexagon Head Cap	33
3008400	Gasket, Hydraulic Pump	102	3022502	Screw, Hexagon Head Cap	89
3008446	Dowel, Pin	11	3024991	Assy., Governor Carrier	41
3008465	Plug, Pipe	24, 71, 89	3025123	Gear & Shaft	59
3008466	Plug, Pipe	11, 55	3025124	Gear & Shaft	59
3008468	Plug, Pipe	11, 55, 64, 89,	3025130	Gasket, Lub Oil Pump	39
0000.00	1 10g, 1 1po	97, 99	3023130	Cover	102
3008469	Plug, Pipe	33, 89	3025152	Hose, Plain	85
3008470	Plug, Pipe	64, 97, 99	3025295	Cover, Camshaft	61
3008690	Clamp, Hose	89	3025296	Gasket, Cover Plate	61, 102
3008706	Screen, Filter	73	3025354	Bearing, Needle	19, 23
3009329	Washer, Plain	91, 99	3025458	Plug, Pipe	51
3009330	Washer, Plain	7, 23, 27, 28,	3025460	Plug, Pipe	45
	Tradition, Frame	37, 95	3025802	Screw, Hexagon Head Cap	33, 91
3009362	Nut, Lock	73	3025852	Screw, Hexagon Head Cap	37
3009376	Bushing	59	3026134	Gasket, Cover Plate	33
3009887	Screw, Hexagon Head Cap	61	3026135	Cover, Access Hole	33
3009948	Key, Camshaft	69	3026156	Washer, Plain	97
3009949	Key, Camshaft	69	3026163	Gasket, Fuel Pump	44
3009950	Key, Camshaft	69	3026166	Shaft, Idler	17
3009951	Key, Camshaft	69	3026167	Shaft, Idler	17
3009953	Key, Camshaft	69	3026188	Bushing	17
3010146	Spring, Compression	11	3026189	Bushing	17
3010242	Set, Fuel Pump Gasket	103	3026195	Plug, Threaded	97
3011934	Sleeve, Injector	71	3026198	Fuel Pump Damper	38, 45
3013786	Plug, Pipe	97	3026231	Dowel, Ring	11
3014754	Washer, Plain	11	3026233	Retainer, Gear	17
3014755	Disc, Valve	11	3026758	Seat, Prs Regulator Valve	11
3014756	Spring, Compression	11	3026806	Clamp, Hose	55
3016609	Gear and Shaft	44	3026961	Cap, Main Bearing	11
3016627	Alternator	26	3027106	Dowel, Ring	65
3016650	Pin, Piston	67	3027108	Screw, Connecting Rod Cap	65
3016652	Ring, Retaining	67	3027436	Gasket, Support	89, 102
3016760	Bearing, Connecting Rod	65, 104	3027445	Gasket, Heater Housing	97, 102
3016761	Bearing, Connecting Rod	65, 104	3027472	Screw, Hexagon Head Cap	97
3016762	Bearing, Connecting Rod	65, 104	3027493	Screw, Hexagon Head Cap	11
3016763	Bearing, Connecting Rod	65, 104	3027547	Flywheel	52
3016764	Bearing, Connecting Rod	65, 104	3027633	Bearing, Thrust	41
3016770	Bearing, Main	15	3027675	Seal, Oil	31
3016771	Bearing, Main	15	3027676	Shaft, Fan Hub	31
3016772	Bearing, Main	15	3027677	Flange	31
3016773	Bearing, Main	15	3027680	Seal, Oil	31
3016774	Bearing, Main	15	3027681	Bearing, Roller	31
3016780	Bearing, Main	15	3027686	Washer, Plain	31
3016781	Bearing, Main	15	3027769	Bearing, Thrust	17
3016782	Bearing, Main	15	3027924	Gasket, Connection	99, 102
	-				

Page B-2

Part No.	Description	Page No.	Part No.	Description	Page No.
3028065	Link, Injector Plunger	73	3037425	Belt, V Ribbed	27
3028066	Adapter, Injector	73	3037523	Camshaft	68
3028071	Seat, Oversize Valve	71, 104	3037535	Elbow, Male Union	91
3028072	Seat, Oversize Valve	71, 104	3037536 3037537	Plug, Threaded	11, 55, 99 11, 55, 91, 92,
3028073 3028074	Seat, Oversize Valve Seat, Oversize Valve	71, 104 71, 104	303/33/	Seal, O Ring	99
3028105	Pin, Cam Follower Roller	71, 104	3037597	Hub, Fan	31
3028106	Pin, Cam Follower Roller	7	3038178	Roller, Cam Follower	7
3028252	Pin, Roll	11	3038179	Roller, Cam Follower	7
3028272	Screw, Twelve Point Cap	71	3038984	Gear, Crankshaft	13
3028295	Seal, Rectangular Ring	102	3038986	Gear, Idler	17
3028309	Bearing, Thrust	24	3038988	Gear, Idler	17 68
3028346 3028367	Clamp, Injector Screw, Hexagon Head Cap	73 73	3038989 3038991	Gear, Camshaft Gear, Water Pump	99
3028368	Assy., Cover and Bushing	43	3038992	Gear, Lubricating Oil Pump	59
3028372	Assy., Main Drive	43	3038996	Gear, Idler	17
3028384	Plate, Cover	85	3039398	Screw, Hexagon Head Cap	17
3028684	Cover, Hand Hole	61	3040245	Screw, Hexagon Head Cap	27, 31
3029432	Dataplate	3	3040750	Plunger, Governor	41
3029507	Spacer, Mounting	27	3040760	Assy., Governor Plunger	41
3030893 3030894	Key, Camshaft Key, Offset	69 68, 69	3040815 3040817	Plug, Threaded Seal, O Ring	43, 55 32, 43, 55
3030895	Key, Camshaft	69	3040977	Brace, Fuel Pump	37
3030896	Key, Camshaft	69	3041038	Plate, Thrust Bearing Wear	17
3030897	Key, Camshaft	69	3041042	Gear, Accessory Drive	24
3030898	Key, Camshaft	69	3041043	Shaft, Accessory Drive	24
3031007	Gasket, Starter	102	3041048	Gear & Shaft	24
3031511	Plug, Pipe	85	3041247	Washer, Plain	80 95
3031918 3031919	Support, Cam Fol Shaft Support, Cam Fol Shaft	7 7	3042327 3042401	Washer, Plain Seal, Grommet	9, 92, 102
3031920	Support, Cam Fol Shaft	7	3042542	Seal, O Ring	46
3031921	Stud	11	3042619	Nipple, Coupling	99
3032014	Spring, Compression	41	3044196	Control, Governor	37
3032623	Shim	12	3044360	Nut, Regular Hexagon	7, 27, 37
3032787	Seal, O Ring	63, 102	3045849	Screw, Hexagon Head Cap	71
3033230	Guide, Spring	71	3045850	Screw, Hexagon Head Cap	71 37
3033231 3033232	Retainer, Valve Spring Spring, Valve	71 71	3046200 3046201	Spider, Jaw Coupling Seal, O Ring	11, 19, 55
3033232	Spring, Valve	71	3046202	Plug, Threaded	11, 19, 55
3033247	Seal, O Ring	59, 102	3046203	Pulley, Accessory Drive	2
3033248	Seal, O Ring	59, 102	3046204	Pulley, Alternator	27
3033292	Socket, Tappet	5, 7	3046206	Pulley, Fan	31
3033414	Fan, Engine	34	3046407	Screw, Socket Set	41
3033677	Seal, Water Pump	99	3046680	Shaft, Throttle	41
3033719 3033740	Dowel, Ring Valve, Check	44 44	3046943 3047134	Seal, O Ring Tube, Breather	91 92
3033742	Plug, Threaded	41, 44	3047188	Seal, Rectangular Ring	12, 67
3034243	Fuel Pump Gear	38, 44	3048182	Seal, O Ring	46
3034319	Nut, Regular Hexagon	31	3048557	Spacer, Mounting	41
3034320	Washer, Plain	31	3049995	Retainer, Injector Spring	73
3034412	Seal, O-Ring	44	3050589	Bearing, Thrust	15, 104
3034451	Housing, Actuator	51	3050624	Valve, Pressure Regulator	44
3034452 3034663	Disc, Actuator Shim	51 12	3052826 3052860	Cover, Water Pump Spacer, Mounting	99 43
3034769	Ring, Compression	67	3052864	Fuel Pump Front Cover	38, 43
3034770	Ring, Oil	67, 67	3053160	Spring, Compression	41
3034836	Screw, Hexagon Head Cap	31, 55, 99	3054609	Solenoid	51
3034855	Gasket, Rocker Lever Cover	92	3054618	Support, Accessory Drive	24
3034942	Belt, V Ribbed	31	3054619	Shaft & Gear, Acc Drive	24
3035177	Washer, Plain	5	3055069	Plug, Threaded	64
3035228 3035679	Seal, O Ring Impeller, Water Pump	92 99	3055644 3058555	Dataplate Barrel, Governor	3 41
3035815	Bracket, Lifting	53	3059408	Thermostat	55
3036230	Screw, Hexagon Head Cap	61	3059646	Fuel Pump Housing	38, 41
3036472	Guide, Idle Spring	41	3060883	Pulley, Idler	31
3036897	Spring, Governor Max.	41	3060884	Cover, Idler Pulley	31
3036970	Housing, Spring Pack	41	3062104	Spring, Compression	73

Page B-3

	INDEX					
Part No.	Description	Page No.	Part No.	Description	Page No.	
3062484	Bracket, Magnetic Switch	81	3524262	Screw, Hexagon Head Set	75, 77, 79	
3062601	Seal, O Ring	31	3524996	Impeller, Tur Compressor	75, 77, 79	
3062602	Pulley, Idler Tla	31	3525002	Housing, Compressor	75, 77, 79	
3062607	Housing, Rocker Lever	5	3525054	Housing, Turbine	79	
3062676	Seal, Oil	43	3525055	Housing, Turbine	77	
3063052	Gasket, Front Cover	43	3525199	Housing, Turbine Bearing	75, 77, 79	
3063054	Cover, Fuel Pump	43	3525562	Dataplate	75, 77, 79	
3063056	Spacer, Mounting	43	3545576	Kit, Turbocharger Gasket	75, 77, 79, 103	
3063504	Actuator, EFC Governor	38, 46	3545653	Kit, Turbocharger Repair	75, 77, 79, 103	
3063844	Cover, Fan Hub	31	3600687	Tube, Fuel Drain	49	
3065093	Plug, Threaded	92	3600873	Tube, Fuel Supply	49	
3065358	Hub, Fan	31	3600875	Tube, Fuel Drain	49	
3065376	Spring Pack Cover	38, 41	3610503	Screw, Socket Head Cap	59	
3065383	Plug, Threaded	41	3709753	Ring, Retaining	75, 77, 79	
3065944	Screw, Captive Washer Cap	51	3755843	Gasket, Turbocharger	75, 77, 79, 101	
3066914	Seal, O Ring	46	3756754	Seal, Split Ring	75, 77, 79	
3067871	Bushing	5	3758848	Seal, Split Ring	75, 77, 79 75, 77, 79	
3067897	Screw, Twelve Point Cap	43	3759917	Screw, Hexagon Head Set	75, 77, 79	
3068979	Plunger, Prs Regulator	11	3760250	Nut, Lock	75, 77, 79	
3068981	Body, Fuel Pump	41	3762449	Ring, Retaining	75, 77, 79	
3069103	Gasket, Fuel Pump	37, 43, 102	3762564	Plate, Oil Seal	75, 77, 79	
3069728	Sensor, Viscosity	11	3762915	Seal, O Ring	75, 77, 79	
3070175	Crosshead, Valve	5	3801145	Shaft, Cam Follower	75, 77, 75	
3070381	Ring, Compression	67	3801150	Set, Bearing Main	15, 10 4	
3070393	Screw, Hex Flange Head	O/	3801151	Set, Main Bearing .010	15, 104	
551.0505	Cap	11	3801152	Set, Main Bearing .020	15, 104	
3070759	Tube, Lub Oil Suction	63	3801153	Set, Main Bearing .030	15, 104	
3071032	Nozzle, Piston Cooling	11	3801154	Set, Main Bearing .040	15, 104	
3073509	Seal, Valve Stem	71	3801279	Cap, Main Bearing	10, 104	
3073510	Seal, Valve Stem	7 · 71	3801356	Valve, Intake	71	
3073512	Guide, Valve Stem	7. 71	3801357	Valve, Exhaust	71	
3073753	Cup, Injector	73	3801542	Kit, Engine Piston	67, 103	
3073779	Support, Thm Housing	89	3801801	Aftercooler	85	
3073982	Housing, Flywheel	33	3801888	Kit, Stud	75, 77, 7 9	
3074118	Guide, Valve Stem	71, 104	3803018	Turbocharger	70, 77, 70	
3074119	Assembly, Lub Oil Filter	55	3803019	Turbocharger	79	
3076736	Injector	73	3803024	Turbocharger	75	
3076738	Barrel & Plunger	73	3803166	Shaft, Rocker Lever	5	
3077448	Pan, Oil	63	3803241	Pump, Lubricating Oil	59	
3201386	Gasket, Connection	102	3803261	Kit, Water Pump Repair	99, 103	
3201659	Seal, Rectangular Ring	19, 102	3803297	Kit, Cylinder Liner	12, 103	
3202049	Screw, Hexagon Head Cap	95	3803324	Assembly, Cylinder Block	11	
3251557	Bracket, Lifting	53	3803350	Set, Piston Ring	67	
3275354	Collet, Valve	71	3803354	Kit, Oil Seal	33	
3315118	Element, Crn Resistor	95	3803403	Pump, Water	99	
3315847	Filter, Fuel	32	3803453	Set, Lower Engine Gasket	102, 103	
3335003	Screw, Hexagon Head Cap	53	3803463	Set, Upper Engine Gasket	101, 103	
3335042	Screw, Hexagon Head Cap	92	3803465	Kit, Cylinder	67, 103	
3335044	Screw, Hexagon Head Cap	31, 33, 37, 53,	3803487	Kit, Oil Seal	9, 102	
	coron, monagen mode cap	61, 99	3803488	Kit, Oil Seal	9, 102	
3335045	Screw, Hexagon Head Cap	89	3803489	Kit, Oil Seal	9, 102	
3335059	Screw, Hexagon Head Cap	27	3818060	Screw, Captive Washer Cap	19, 20, 71, 91,	
3502017	Plate, Clamping	75, 77, 7 9			97	
3502231	Slinger, Oil	75, 77, 79	3818121	Screw, Hex Flange Head		
3503347	Screw, Flat Head Cap	75, 77, 79		Сар	86	
3503348	Shield, Heat	75, 77, 79	3818124	Spacer, Mounting	86	
3503668	Baffle, Oil	75, 77, 79	3818128	Manifold, Exhaust	86	
3504413	Bearing, Turbocharger	75, 77, 79	3818150	Adapter, Plain	92	
3518004	Washer, Lock	75, 77, 79	3818151	Nut, Regular Hexagon Jam	92	
3519163	Screw, Drive	75, 77, 79	3818229	Screw, Hexagon Head Cap	2	
3519762	Gasket, Turbocharger	75, 77, 79, 101	3818273	Support, Camshaft Thrust	68	
3522232	Shaft & Wheel	79	3818418	Housing, Thermostat	89	
3522773	Shaft and Wheel	75, 77	3818463	Washer, Plain	2	
3522952	Housing, Turbine	75	3818686	Cover, Lub Oil Pump	59	
3523227	Plate, Clamping	75, 77, 79	3818823	Stud	75, 77, 79	
3523542	Collar, Thrust	75, 77, 79	3818824	Nut, Hexagon Flange	75, 77, 79	
3523613	Bearing, Thrust	75, 77, 79				
	-					

Page B-4

Part No.	Description	Page No.	Part No.	Description	Page No.
3818841	Gasket, Thermostat Hous-		3820988	Screw, Hexagon Head Cap	28
	ing	89, 102	3821162	Lever, Cam Follower	7
3818843	Gasket, Int Manifold Cover	85, 101	3821163	Lever, Cam Follower	7
3818844	Gasket, Connection	85, 101	3821647	Connection, Air Intake	85
3818846	Gasket, Connection	101	3821657	Washer, Plain	37
3818849	Shaft, Shutoff Valve	95	3821676	Screw, Hexagon Head Cap	52
3818885	Seal, O Ring	95, 102	3821718	Connection, Water Transfer	99
3818924	Cover, Rocker Lever	92	3821725	Plug, Retainer	11
3819378	Gasket, Turbocharger	75, 77, 79, 91,	3821836	Link, Adjusting	27
0040407	D. H	101	3821846	Screw, Captive Washer Cap	5, 23, 95
3819407	Pulley, Crankshaft	21	3821853	Housing, Engine Heater	97
3819448	Screw, Captive Washer Cap	55, 63	3822062	Bearing, Thrust	15
3819475	Tube, Breather	20	3822067	Screw, Captive Washer Cap	68 56
3819496	Cover, Gear	9	3825970	Element, Lub Oil Filter	55 55
3819498	Support, Front Engine	28	3882324	Cooler, Lubricating Oil	63
3819521	Screw, Hex Flange Head	22 05	3882346 3882443	Tube, Lub Oil Transfer	91
3819624	Cap Crankshaft, Engine	23, 85 13	3882513	Tube, Turbo Oil Drain Spacer, Mounting	17
3819627	Plate, Water Header Tla	97	3882528	Retainer, Gear	17
3819630	Key, Camshaft	69	3882585	Plug, Expansion	55
3819632	Shaft, Water Pump	99	3882586	Spring, Compression	55
3819634	Bearing, Needle	19	3882615	Body, Water Pump	99
3819720	Union, Male	91	3882675	Plate, Clamping	21
3819751	Seal, O Ring	95, 102	3882684	Seal, Rectangular Ring	9, 102
3819760	Gasket, Exhaust Manifold	86, 101	3882685	Seal, Rectangular Strip	19, 102
3819767	Head, Corrosion Resistor	95	3882733	Gasket, Oil Pan	63, 102
3819774	Sleeve, Wear	13	3882774	Seal, O Ring	99, 102
3819871	Seal, O Ring	101, 102	3882885	Washer, Plain	24, 71, 101
3819900	Gasket, Turbocharger	91	3882902	Spacer, Hydraulic Pump	17
3819920	Shaft, Idler	31	3882922	Screw, Twelve Point Cap	17
3819976	Damper, Vibration	21	3883042	Seal, O Ring	23, 102
3819983	Support, Fan	31	3883123	Screw, Hex Flange Head	
3820030	Seal, Rectangular Ring	102		Сар	24
3820047	Brace, Tube_	91	3883150	Seal, O Ring	19, 102
3820091	Connector, Female	49	3883157	Spacer, Mounting	27
3820151	Rod, Push	5	3883158	Support, Alternator	27
3820152	Rod, Push	5	3883171	Lever, Injector	5
3820186 3820205	Screw, Captive Washer Cap Screw, Hexagon Head Cap	19 21	3883217 3883223	Screw, Captive Washer Cap	9 92
3820264	Plug, Gear Cover	9	3883244	Isolator, Noise Nut, Regular Hexagon	49
3820302	Assembly, Connecting Rod	65	3883273	Housing, Gear	19
3820303	Bushing	65	3883324	Pulley, Accessory Drive	80
3820316	Screw, Hexagon Head Cap	59, 85	3883363	Gasket, Water Header	00
3820317	Screw, Hexagon Head Cap	85	000000	Cover	97, 102
3820320	Plunger, Bypass Valve	55	3883390	Gasket, Acc Drive Support	24, 102
3820332	Head, Lub Oil Filter	55	3883394	Screw, Hexagon Head Cap	55
3820336	Screw, Twelve Point Cap	82	3883395	Screw, Hexagon Head Cap	23
3820463	Cover, Hand Hole	61	3883407	Seal, Exhaust Manifold	86
3820566	Bushing	11	3883409	Manifold, Exhaust	86
3820629	Gasket, Filter Head	55, 102	3883472	Gasket, Hand Hole	61, 102
3820631	Ring, Retaining	55	3883510	Seal, Rectangular Ring	17, 102
3820665	Hose, Plain	55	3883622	Ring, Clamping	33
3820667	Hose, Plain	89	3883659	Gasket, Carrier	33
3820700	Insert, Valve	71	3883718	Gasket, Cylinder Head	71, 101
3820749	Plug, Orifice	71	3884183	Lever, Rkr Int Transfer	5
3820754 3820782	Support, Hydraulic Pump	23	3884186	Lever, Rkr Int Transfer	5
3820791	Ring, Retaining Seal, O Ring	55 99, 102	3884189 3884192	Lever, Rkr Exh Transfer Lever, Rkr Exh Transfer	5 5
3820831	Screw, Twelve Point Cap	99	3892095	Seal, O Ring	99, 102
3820835	Hose, Flexible	91	3892099	Clip	99, 102
3820872	Gasket, Cover Plate	71, 101	3892105	Screw, Captive Washer Cap	5, 28
3820876	Retainer, Adjusting Screw	27	3892106	Screw, Captive Washer Cap	55
3820884	Body, Lubricating Oil Pump	59	3892347	Clamp, T Bolt	85
3820918	Sleeve, Wear	13	3892354	Screw, Hexagon Head Cap	31
3820922	Gasket, Air Compressor	102	3892625	Gasket, Oil Cooler Support	55, 102
3820945	Seal, Rectangular Ring	19, 102	3892667	Gasket, Rkr Lever Housing	5, 101
3820946	Seal, Rectangular Ring	19, 102	3892752	Head, Cylinder	71

Page B-5

Part No.	Description	Page No.	Part No.	Description	Page No.
3892787	Support, Rocker Lever	5			
3892788	Support, Rocker Lever	5			
3892789	Support, Rocker Lever	5			
3892949	Assembly, Fuel Pump	38			
3893835	Dipstick	61			
3900619	Screw, Hexagon Head Cap	49			
3900630	Screw, Hex Flange Head				
	Cap	63			
3916302	Switch, Magnetic	81			